

Heart Failure Advanced Therapeutic Approaches: Know When to Hold 'em and When to Fold 'em


Tuesday, December 6, 2016

4:00 PM to 5:15 PM

ACPE # 0204-0000-16-266-L01-P

Disclosure

 The program chair and presenters for this continuing education activity have reported no relevant financial relationships.



Learning Objectives

- Interpret clinical trial data with angiotensin receptor/neprilysin inhibitors (ARNI) and ivabradine in heart failure with reduced ejection fraction
- Interpret clinical trial data with spironolactone in heart failure with preserved ejection fraction
- Compare and contrast the new recommendations in the heart failure guidelines with previous guidelines
- Recommend appropriate heart failure treatment regimens for patients with reduced and preserved ejection fractions



Heart Failure with Reduced Ejection Fraction (HFrEF): Guideline Based Approaches and Role of Angiotensin Receptor/Neprilysin inhibitor (ARNI) and Ivabradine in Heart Failure Management

Joel C. Marrs, Pharm.D., FASHP, FCCP, FNLA, BCPS, BCACP, CLS, ASH-CHC
Associate Professor, Department of Clinical Pharmacy
University of Colorado Anschutz Medical Campus

Learning Objectives

- Interpret clinical trial data with angiotensin receptor/neprilysin inhibitors (ARNI) and ivabradine in heart failure with reduced ejection fraction
- Interpret clinical trial data with spironolactone in heart failure with preserved ejection fraction
- Compare and contrast the new recommendations in the heart failure guidelines with previous guidelines
- Recommend appropriate heart failure treatment regimens for patients with reduced and preserved ejection fractions

Polling Question-Which of the following best describes you?

- Never managed a HFrEF patient on sabubitril/ valsartan
- Have initiated sacubitril/valsartan in a HFrEF patient
- Have transitioned HFrEF patient from ACE-I or ARB to sacubitril/valsartan
- Both B and C



Polling Question-Which of the following best describes you?

- Never managed a HFrEF patient on ivabradine
- Have initiated ivabradine in a HFrEF patient
- Have managed a HFrEF patient on ivabradine
- Both B and C

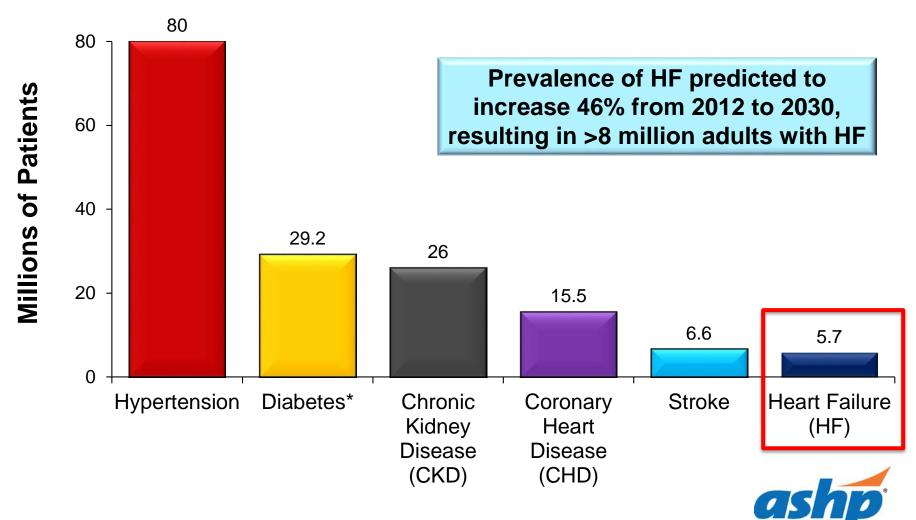


Polling Question: Which treatments have been shown to decrease morbidity and mortality in patients with HFrEF?

- ACE-Is or ARBs
- Beta-blockers
- Sacubitril/valsartan
- All of the Above



American Heart Association (AHA) Heart Disease and Stroke Statistics—2016 Update



^{*}Includes diagnosed and undiagnosed patients

Mozaffarian D, et al. Circulation 2016;133(4):447-54. doi: 10.1161/CIR.000000000000366.

Definition of HFrEF and HFpEF

Classification	EF (%)	Description
I. Heart failure with reduced ejection fraction (HF <i>r</i> EF)	≤40	Also referred to as systolic HF. Randomized controlled trials have mainly enrolled patients with HFrEF, and it is only in these patients that efficacious therapies have been demonstrated to date.
II. Heart failure with preserved ejection fraction (HF <i>p</i> EF)	≥50	Also referred to as diastolic HF. Several different criteria have been used to further define HF <i>p</i> EF. The diagnosis of HF <i>p</i> EF is challenging because it is largely one of excluding other potential noncardiac causes of symptoms suggestive of HF. To date, efficacious therapies have not been identified.
a. HF <i>p</i> EF, borderline	41 to 49	These patients fall into a borderline or intermediate group. Their characteristics, treatment patterns, and outcomes appear similar to those of patients with HF <i>p</i> EF.
b. HF <i>p</i> EF, improved	>40	It has been recognized that a subset of patients with HF <i>p</i> EF previously had HF <i>r</i> EF. These patients with improvement or recovery in EF may be clinically distinct from those with persistently preserved or reduced EF. Further research is needed to better characterize these patients.

EF indicates ejection fraction; HF, heart failure; HFpEF, heart failure with preserved ejection fraction; and HFrEF, heart failure with reduced ejection fraction.



Heart Failure Severity and Classification

NYHA Functional Classification

ACCF/AHA HF Staging

- NITIALI GITCHOTTAL CIASSIFICATION				/ (CCI / / (I I/
Class	Description		Stage	Description
I	No limitation of physical activity. Ordinary physical activity does not cause HF symptoms		А	At high risk for H heart disease or
II	Slight limitation of physical activity. Comfortable at rest, but ordinary physical activity results in symptoms of HF		В	Structural heart symptoms of HF
III	Marked limitation of physical activity. Comfortable at rest, but less than ordinary activity causes symptoms of HF		С	Structural heart current sympton
IV	Unable to carry on any physical activity without symptoms of HF, or symptoms of HF at rest		D	Refractory HF re interventions

Stage	Description
A	At high risk for HF but without structural heart disease or symptoms of HF
В	Structural heart disease but without signs or symptoms of HF
С	Structural heart disease with prior or current symptoms of HF
D	Refractory HF requiring specialized interventions





Treatment Approaches in HFrEF

HFrEF: GDEM Therapeutic Approach: 2013 ACCF/AHA Guideline

- Shown to reduce morbidity and mortality
 - Angiotensin converting enzyme inhibitors (ACE-I) (Class I, LOE A)
 - Beta-blockers (Class I, LOE A)
 - Angiotensin II receptor blockers (ARB) (Class IIa, LOE A)
 - Aldosterone receptor antagonists (Class I, LOE A)
 - Hydralazine/isosorbide dinitrate in African-Americans (Class I, LOE A)
- Shown to reduce morbidity
 - Digoxin (Class IIa, LOE B)
- Shown to improve symptoms in patients with edema
 - Loop diuretics (Class I, LOE C)

GDEM = guideline-directed evaluation and management



Clinical Trial Benefits in Stage C HFrEF

Pharmacotherapy	Mortality (RRR) %	Mortality NNT (3 yrs)	HF Hosp. (RRR) %
ACE-I or ARB	17	26	31
Beta Blocker	34	9	41
Aldosterone Antagonists	30	6	35
Hydralazine/Nitrate	43	7	33



PARADIGM-HF

- RCT of 8442 patients with NHYA class II-IV HF and a LVEF <
 40% with a mean follow-up of 27 months
- Treatment: angiotensin receptor-neprilysin inhibitor LCZ696
 200 mg twice daily or enalapril 10 mg twice daily
- Primary Outcome:
 - Composite of CV death or hospitalization for HF
- Primary Outcome Results:
 - LCZ696 21.8% (914/4187) vs enalapril 26.5% (1117/4212)
 - HR 0.80 (95% CI 0.73 to 0.87; P < 0.001)



PARADIGM-HF – Baseline Demographics

Characteristics	LCZ696	Enalapril
Age (years)	63.8 ± 11.5	63.8 ± 11.3
Female (%)	21.0	22.6
White (%)	66.0	66.0
Systolic BP (mm Hg)	122 ± 15	121 ± 15
Heart Rate (beats/min)	72 ± 12	73 ± 12
Serum Creatinine (mg/dL)	1.13 ± 0.3	1.12 ± 0.3
Ejection Fraction (%)	29.6 ± 6.1	29.4 ± 6.3
NYHA Class I (%)	4.3	5.0
NYHA Class II (%)	71.6	69.3
NYHA Class III (%)	23.1	24.9



PARADIGM-HF – Baseline Treatment

Characteristics	LCZ696	Enalapril
Diuretic (%)	80.3	80.1
Digoxin (%)	29.2	31.2
Beta blocker (%)	93.1	92.9
Aldosterone antagonist (%)	54.2	57.0
Implantable cardioverter-defibrillator (%)	14.9	14.7
Cardiac resynchronization therapy (%)	7.0	6.7



PARADIGM-HF: Secondary Efficacy Outcomes

CV Death:

- LCZ696 13.3% (558/4187) vs enalapril 16.5% (693/4212)
- HR 0.80 (95% CI 0.71 to 0.89; P < 0.001)
- Hospitalization for HF:
 - LCZ696 12.8% (537/4187) vs enalapril 15.6% (658/4212)
 - HR 0.79 (95% CI 0.71 to 0.89; P < 0.001)



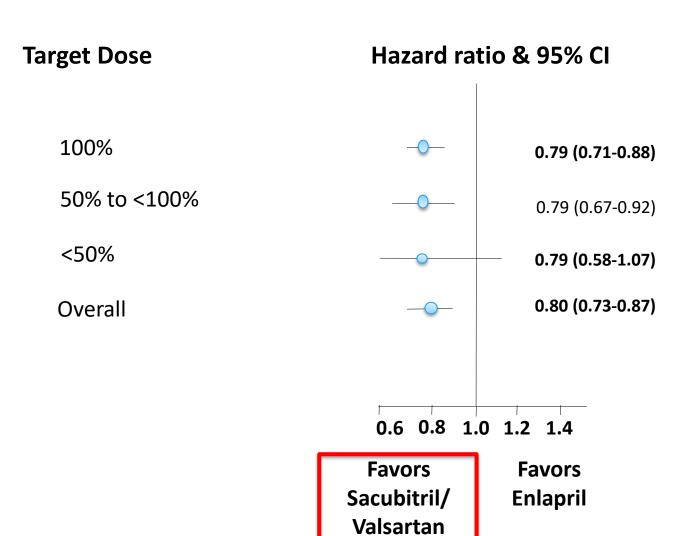
PARADIGM-HF: Safety Outcomes

Symptomatic Hypotension:

- LCZ696 14.0% (588/4187) vs enalapril 9.2% (388/4212) **P < 0.001**
- Elevated Serum Creatinine (> 2.5 mg/dL):
 - LCZ696 3.3% (139/4187) vs enalapril 4.5% (188/4212) P = 0.007
- Elevated Serum Potassium (> 6.0 mmol/L):
 - LCZ696 4.3% (181/4187) vs enalapril 5.6% (236/4212) **P = 0.007**
- Angioedema:
 - LCZ696 0.45% (19/4187) vs enalapril 0.2% (10/4212) P = 0.13



PARADIGM-HF: Post-hoc Analysis (Low dose vs Target Dose) CV Death or HF Hospitalization





Eur J Heart Fail. 2016 Jun 10. doi: 10.1002/ejhf.580. [Epub ahead of print]

Cost-Effectiveness Analysis: Sacubitril/Valsartan

- Is Sacubitril/valsartan cost-effective in patients with HFrEF?
- Findings
 - Sacubitril/valsartan decrease morbidity and mortality when compared to enalapril in HFrEF
 - Sacubitril/valsartan has an incremental cost-effectiveness ratio (ICER) of US \$45,017 per quality-adjusted life year (QALY) gained
- Take-home message
 - Sacubitril/valsartan is cost-effective when compared to enalapril in NYHA II-IV HFrEF when using the commonly accepted willingness to pay threshold of \$50,000 per QALY gained.



Sacubitril/Valsartan (Entresto®)

- Neprilysin inhibitor and angiotensin II receptor blocker
- Indicated to reduce the risk of CV death and hospitalization in HFrEF (NYHA Class II-IV)
- Dosage: 49/51 mg BID with titration to 97/103 mg BID after 2-4 weeks as tolerated
- If switching from an ACE inhibitor to sacubitril/valsartan allow a washout period of 36 hours between administration of the two drugs
- Contraindications:
 - Hypersensitivity, history of angioedema (ACE inhibitor or ARB), concomitant ACE inhibitor, concomitant renin inhibitor
- Adverse effects: hypotension, hyperkalemia, cough, dizziness, renal failure



ACC/AHA/HFSA 2016 Focused Update: ARNI Therapy

Class I Recommendations	Level of Evidence
Inhibition of RAS with ACE-Is (Class I; LOE A) or ARBs (Class I; LOE A), or <u>ARNI (Class I; LOE B-R)</u> in conjunction with B-blocker and aldosterone antagonist in selected patients <u>in HFrEF to decrease</u> <u>morbidity and mortality</u>	B-R
HFrEF NYHA Class II-III patients who tolerate ACE-I or ARB, replacement with ARNI is recommended to further reduce morbidity and mortality	B-R
Class III Recommendations	Level of Evidence
ARNI should not be administered concomitantly with ACE-I or within 36 hours of the last dose of ACE-I	B-R
ARNI should not be administered to patients with a history of	ЕО

Circulation. 2016 Sep 27;134(13):e282-93.

J Am Coll Cardiol. 2016 Sep 27;68(13):1476-88.

J Card Fail. 2016 Sep;22(9):659-69.

angioedema

GDEM = guideline-directed evaluation and management



Systolic Heart failure treatment with the I_f inhibitor ivabradine Trial (SHIFT)

- RCT of 6558 patients with NHYA class II-IV HF and a LVEF < 35% in sinus rhythm with a HR > 70 bpm
- Median follow-up of 23 months
- Treatment: Ivabradine titrated to max of 7.5 mg twice daily or placebo
- Primary Outcome:
 - Composite of CV death or hospitalization for HF
- Primary Outcome Results:
 - Ivabradine 24% (793/3241) vs placebo 29% (937/3264)
 - HR 0.82 (95% CI 0.75 to 0.90; P < 0.0001)



SHIFT – Baseline Demographics

Characteristics	Ivabradine	Placebo
Age (years)	60.7 ± 11.2	60.1 ± 11.5
Female (%)	24.0	23.0
White (%)	89.0	89.0
Systolic BP (mm Hg)	122.0 ± 16.1	121.4 ± 15.9
Heart Rate (beats/min)	79.7 ± 9.5	80.1 ± 9.8
eGFR (mL/min/1.73m ²)	74.6 ± 22.9	74.8 ± 23.1
Ejection Fraction (%)	29.0 ± 5.1	29.0 ± 5.2
NYHA Class I (%)	49	49
NYHA Class II (%)	50	50
NYHA Class III (%)	2	2



SHIFT – Baseline Treatment

Characteristics	Ivabradine	Placebo
Diuretic (%)	84	83
ACE-I (%)	79	78
ARB (%)	14	14
Beta blocker (%)	89	90
Aldosterone antagonist (%)	61	59
Digoxin (%)	22	22
Implantable cardioverter-defibrillator (%)	3	4
Cardiac resynchronization therapy (%)	1	1



SHIFT: Secondary Efficacy Outcomes

All Cause Death:

- Ivabradine 16% (503/3241) vs placebo 17% (552/3264)
- HR 0.90 (95% CI 0.80 to 1.02; P = 0.092)

CV Death:

- Ivabradine 14% (449/3241) vs placebo 15% (491/3264)
- HR 0.91 (95% CI 0.80 to 1.03; P = 0.128)

Hospitalization for HF:

- Ivabradine 16% (514/3241) vs placebo 21% (672/3264)
- HR 0.74 (95% CI 0.66 to 0.83; P < 0.0001)



SHIFT: Safety Outcomes

Any Adverse Event:

Ivabradine 75% (2439/3232) vs placebo 74% (2423/3260) P =0.303

Heart Failure:

Ivabradine 25% (804/3232) vs placebo 29% (937/3260) P = 0.0005

Symptomatic Bradycardia:

Ivabradine 5% (150/3232) vs placebo 1% (32/3260) P < 0.0001

Asymptomatic Bradycardia:

Ivabradine 6% (184/3232) vs placebo 1% (48/3260) P < 0.0001

Atrial Fibrillation:

Ivabradine 9% (306/3232) vs placebo 8% (251/3260) P = 0.012



Ivabradine (Corlanor®)

- Hyperpolarization-activated cyclic nucleotide-gated channel blocker
- Indicated to reduce the risk of hospitalization in HFrEF (EF < 35%) if
 - Sinus rhythm with resting heart rate ≥ 70 beats per minute and
 - On maximally tolerated doses of beta blockers or have a contraindication to beta-blocker
- Dosage: 5 mg BID with titration to 7.5 mg BID after 2 weeks based on HR
- Contraindications:
 - ADHF, BP < 90/50 mm Hg, sick sinus syndrome, 3rd degree AV block, HR < 60; sever hepatic impairment; pacemaker
- Adverse effects: bradycardia, HTN, atrial fibrillation



ACC/AHA/HFSA 2016 Focused Update: Ivabradine

Class IIa Recommendations	Level of Evidence
<u>Ivabradine</u> can be beneficial to <u>reduce HF hospitalization</u> for patients with symptomatic <u>NYHA Class II-III</u> stable chronic <u>HFrEF with EF < 35%</u>	B-R
who are receiving GDEM, including a B-blocker at maximum tolerated	
dose, and who are in sinus rhythm with a HR > 70 bpm at rest	

GDEM = guideline-directed evaluation and management

Circulation. 2016 Sep 27;134(13):e282-93.

J Am Coll Cardiol. 2016 Sep 27;68(13):1476-88.

J Card Fail. 2016 Sep;22(9):659-69.



Case-Based Question

A 55 year-old Caucasian male with chronic HFrEF (EF = 32%, 3 mo ago) presents to the clinic for routine follow-up. The patient's PMH is significant for diabetes mellitus, stage 3 CKD, HTN, and a MI 3 years ago. His current BP is 124/80 mm Hg with a HR of 62 bpm. His HF regimen includes furosemide 40 mg QAM, Lisinopril 40 mg daily, carvedilol 25 mg BID, and spironolactone 25 mg daily

Which of the following is the best plan to optimize his HF regimen to decrease his risk of morbidity and mortality?

- Add hydralazine and isosorbide dinitrate
- Discontinue lisinopril and start sacubitril/valsartan
- Start ivabradine
- Increase carvedilol dose



Key Takeaways

- Key Takeaway #1
 - Sacubitril/valsartan significantly improves outcomes specifically CV mortality and HF hospitalization when its compared to and ACE-I in HFrEF
- Key Takeaway #2
 - When switching patients from an ACE-I to an ARNI caution should be taken into account regarding risk of hypotension
- Key Takeaway #3
 - Ivabradine significantly reduces risk of HF hospitalization in patients with HFrEF receiving guideline directed standard therapy when HR is greater than 70 on maximum tolerated beta-blocker doses





Heart Failure with Preserved Ejection Fraction (HFpEF): Guideline Based Approaches and Role of Spironolactone in Heart Failure Management

Robert L. Page, Pharm.D. MSPH, FCCP, FASHP, FHFSA, FASCP, FAHA, BCPS, CGP
Professor, Department of Clinical Pharmacy
Clinical Specialist, Division of Cardiology
University of Colorado Anschutz Medical Campus

Learning Objectives

- Interpret clinical trial data with angiotensin receptor/neprilysin inhibitors (ARNI) and ivabradine in heart failure with reduced ejection fraction
- Interpret clinical trial data with spironolactone in heart failure with preserved ejection fraction
- Compare and contrast the new recommendations in the heart failure guidelines with previous guidelines
- Recommend appropriate heart failure treatment regimens for patients with reduced and preserved ejection fractions

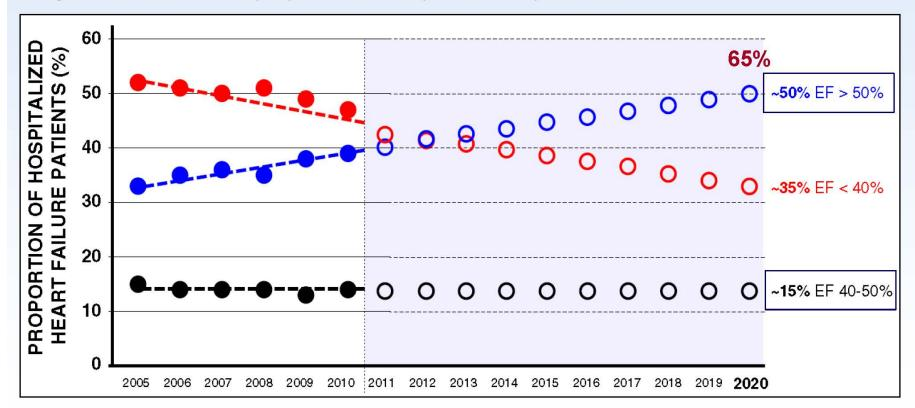
Which of the following reduces mortality in patients with HFpEF?

- Lisinopril
- Digoxin
- Metoprolol succinate
- None of the above



Epidemiology of HFpEF

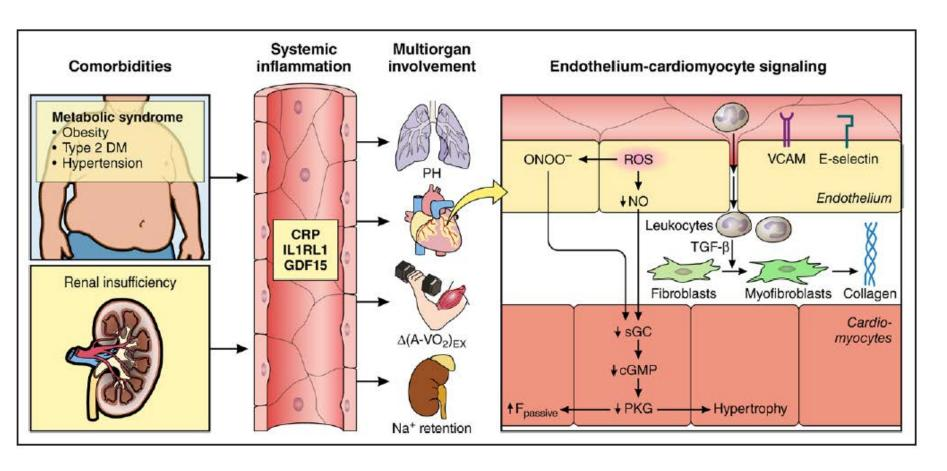
Get With the Guidelines-Heart Failure (GWTG-HF) Study, N=110,621, USA using actual data on the proportion of hospitalization patients



Curr Heart Fail Rep 2013; 10: 401-410.



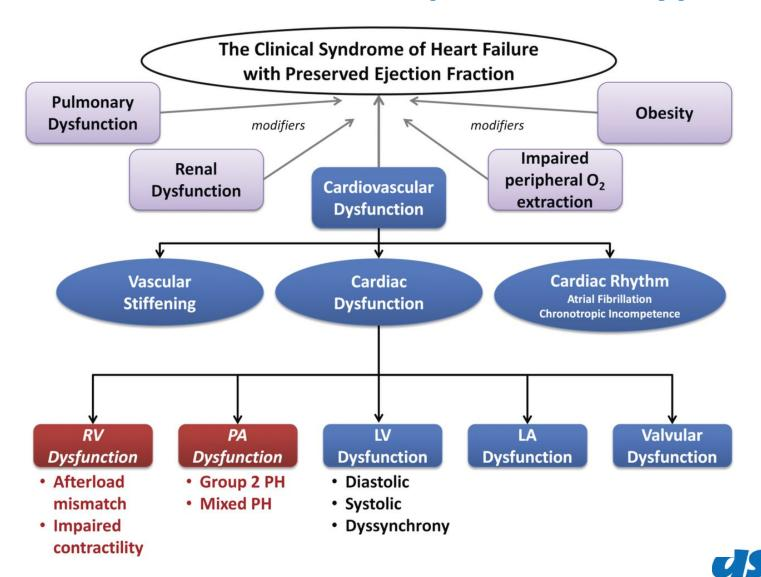
Overview of HFpEF Phenotype



Circ Res. 2014;115:79-96.

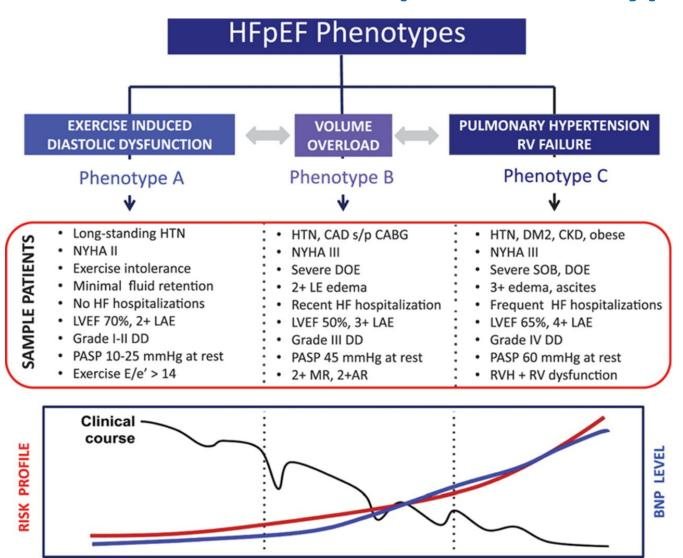


Overview of HFpEF Phenotype



Clinical Meeting & Exhibition

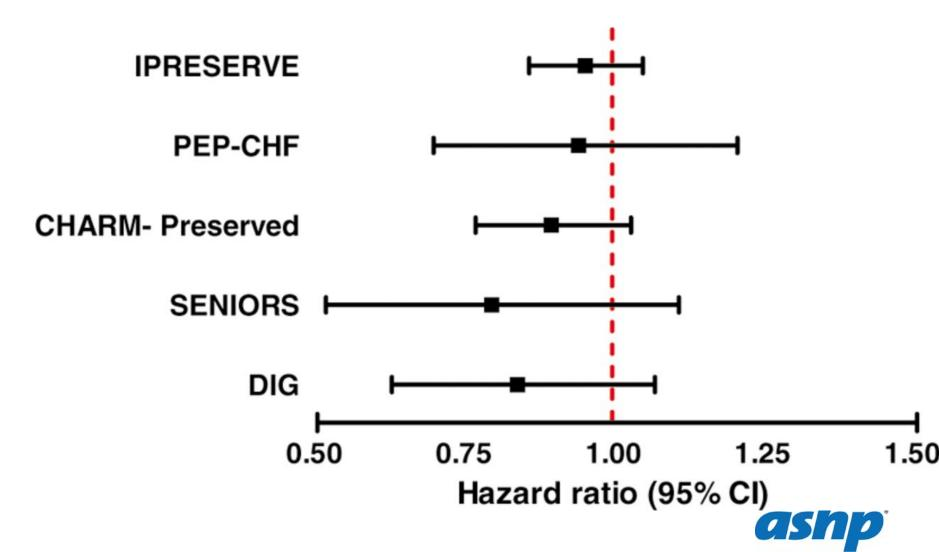
Overview of HFpEF Phenotype





JACC 2014; 64: 1765-1774.

Summary of Large HFpEF Trials



Heart Fail Clin. 2014;10:511-23.

ACCF/AHA 2013 Guideline Summary

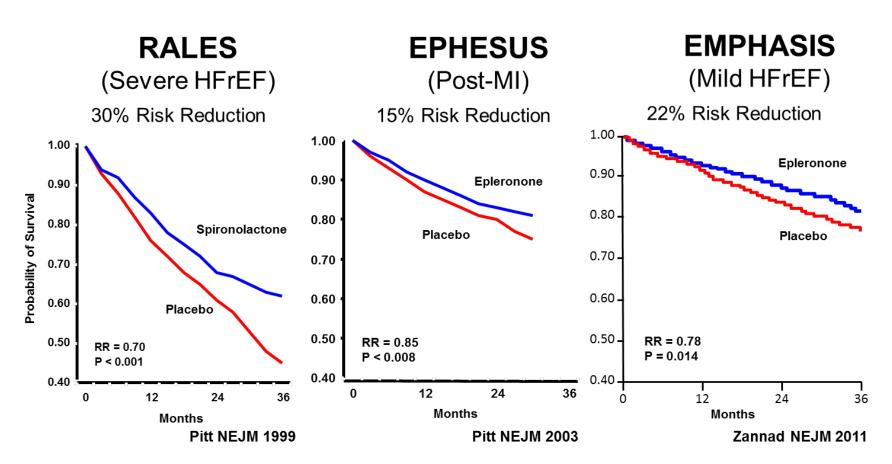
Recommendations	COR	LOE
Systolic and diastolic blood pressure should be controlled according to published clinical practice guidelines	I	В
Diuretics should be used for relief of symptoms due to volume overload	I	С
Coronary revascularization for patients with CAD in whom angina or demonstrable myocardial ischemia is present despite GDMT	IIa	С
Management of AF according to published clinical practice guidelines for HFpEF to improve symptomatic HF	IIa	С
Use of beta-blocking agents, ACE inhibitors, and ARBs for hypertension in HFpEF	IIa	С
ARBs might be considered to decrease hospitalizations in HFpEF	IIb	В
Nutritional supplementation is not recommended in HFpEF	III: No Benefit	C

Which of the following reduces mortality in patients with HFpEF?

- Lisinopril
- Digoxin
- Metoprolol succinate
- None of the above



MRAs in HFrEF





Marc A. Pfeffer MD, PhD, on behalf of the TOPCAT Investigators

TOPCAT Trial Executive Committee

Inder Anand, Susan Assmann, Robin Boineau, Akshay Desai, Jerome Fleg, David Lathrop, Eldrin Lewis, Sonja McKinlay, Maureen Montrond, Marc Pfeffer, Bertram Pitt (Chair), Scott Solomon, George Sopko, Nancy Sweitzer, Song Yang.

ClinTrials.gov NCT00094302

HHS Contract # HHSN268200425207C









Objective

To determine if treatment with spironolactone can produce a clinically meaningful reduction in the composite endpoint of cardiovascular mortality, aborted cardiac arrest, or hospitalization for the management of heart failure, compared with placebo, in adults with HF-Preserved EF.

• Inclusions:

Symptomatic Heart Failure, Age \geq 50, LVEF \geq 45%, stratified according to:

- Hospitalization within the past year for management of heart failure, or
- Elevated natriuretic peptides (BNP ≥100 pg/mL or NT-proBNP ≥360 pg/mL)

Major Exclusions:

eGFR<30 mL/min/1.7m², serum potassium ≥5 mmol/L, uncontrolled hypertension, AF with rate > 90/min, recent ACS, restrictive, infiltrative, or hypertrophic cardiomyopathy



- International (6) multi-center (270), double-blind, placebocontrolled randomized trial
- Randomization, 1:1 within each stratum, to either
 - Spironolactone, 15, <u>30</u>, 45 mg daily, or matching placebo
- 80% power to detect a 20% relative reduction in primary events (CVD, HF hosp, or aborted cardiac arrest): 551 adjudicated primary events (approximately 3,515 subjects)
 - Assuming 3-year placebo primary outcome rate of 17.4%
 - Log-rank test, two-sided p<0.05, ITT



Outcome	# and % of Subjects with Event, and Event Rate		Hazard Ratio
	Spironolactone (N = 1722)	Placebo (N = 1723)	(95% CI) p-value
Primary Outcome	320 (18.6%) 5.9/100pt-yr	351 (20.4%) 6.6/100pt-yr	0.89 (0.77-1.04) P=0.138
Primary Components			
CV Mortality	160 (9.3%) 2.8/100pt-yr	176 (10.2%) 3.1/100pt-yr	0.90 (0.73-1.12) P=0.354
Aborted Cardiac Arrest	3 (<1%) 0.05/100pt-yr	5 (<1%) 0.09/100pt-yr	0.60 (0.14-2.50) P=0.482
Hospitalization for Heart Failure	206 (12.0%) 3.8/100pt-yr	245 (14.2%) 4.6/100pt-yr	0.83 (0.69-0.99) P=0.042



No significant differences were found in either:

- The number of patients
 - spironolactone 835 (48.5%) vs. placebo 855 (49.6%)

or

- The total reports of SAEs
 - spironolactone 2395 vs. placebo 2387

However, . . .



Of 22 pre-specified, only 1 - Stratum - showed a significant interaction with treatment

Enrolled by:	Spiro	Placebo	Hazard Ratio (95% CI) P-value
Natriuretic peptide	78/490 (15.9%)	116/491 (23.6%)	0.65 (0.49-0.87) 0.003
Heart Failure Hosp	242/1232 (19.6%)	235/1232 (19.1%)	1.01 (0.84-1.21) 0.923

*P=0.013 for interaction



Potassium*	Spiro	Placebo	P (chi- sq)
Hyperkalemia (≥ 5.5 mmol/L)	322 (18.7%)	157 (9.1%)	<0.001
Hypokalemia (<3.5 mmol/L)	279 (16.2%)	394 (22.9%)	<0.001

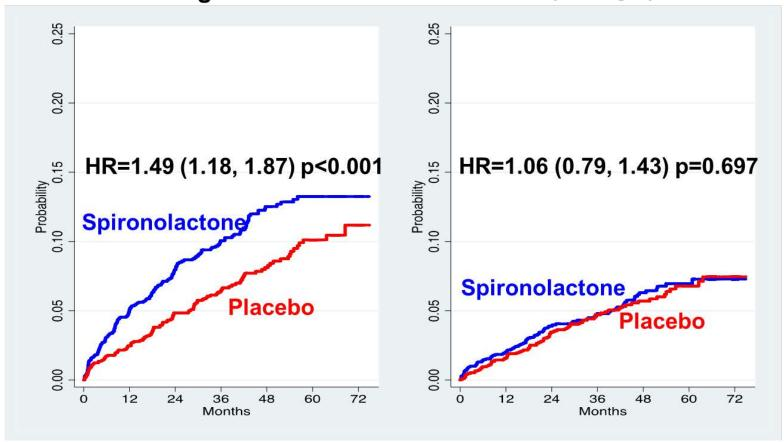
No deaths related to hyperkalemia were reported.

*Monitoring at each dose change and visit



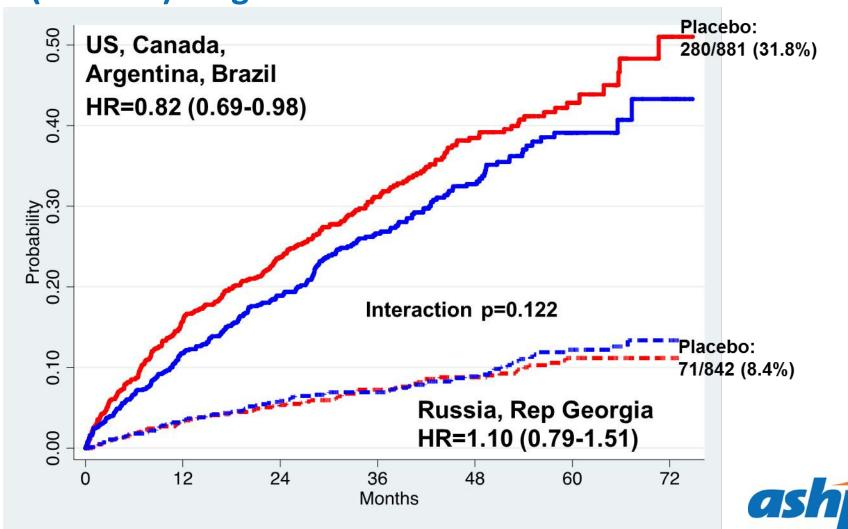
Doubling above ULN

At least 3.0 mg/dl (265 ug/L)

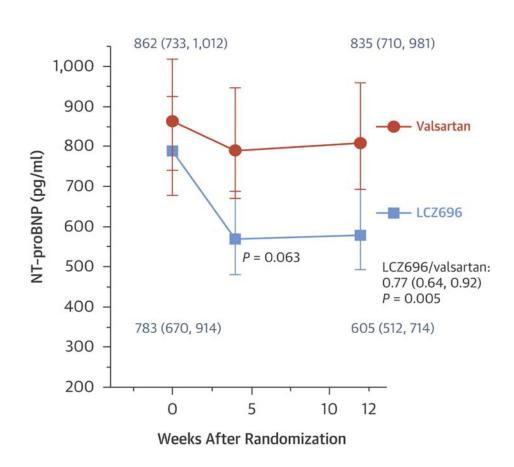




Treatment Of Preserved Cardiac Function Heart Failure with an Aldosterone an Tagonist (TOPCAT): Regional Differences



The Prospective comparison of ARNI with ARB on Management Of heart failUre with preserved ejection fraction (PARAMOUNT) Trial

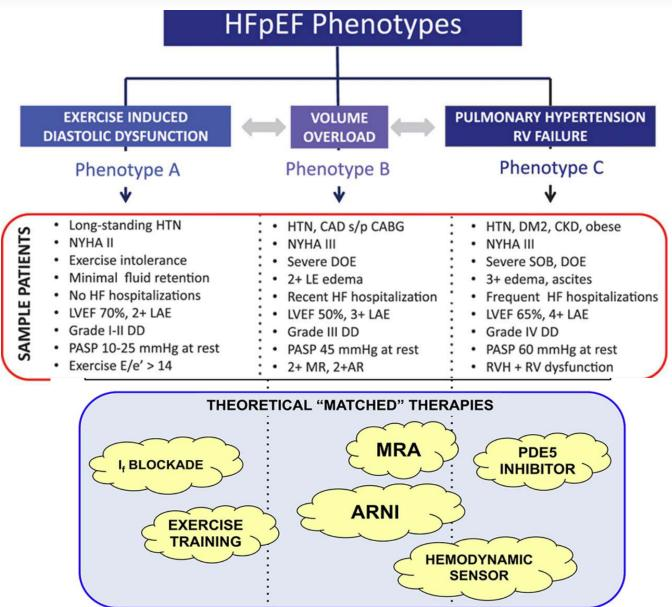


- Reduced NT-proBNP
- Reduced LA size
- Improved NYHA Class
- PARAGON OUTCOME Trial



Lancet. 2012;380:1387-1395.

Treatment Based on Phenotype





JACC 2014; 64: 1765-1774.

Monitoring Guidelines

Guidelines: check potassium and renal function baseline, three and seven days after initiation, monthly for three months, then quarterly. Restart monitoring cycle if ACE inhibitor or ARB added or their dose increased.

Eplerenone labeling: check potassium and renal function three to seven days after starting a moderate CYP3A4 inhibitor (e.g., verapamil, fluconazole). Contraindicated with strong CYP3A4 inhibitors (e.g., clarithromycin, ketoconazole.



Case

A 70-year-old woman was referred to her family physician by the emergency department for follow-up of shortness of breath, orthopnea and swelling of her legs that she had experienced for two months. She had no other symptoms and was taking amlodipine 10 mg daily, glipizide 10 mg daily, and lisinopril 10 mg daily for hypertension and diabetes. On physical examination, her blood pressure was 160/92 mm Hg and pulse rate was 70 beats/min. Estimated central venous pressure was 12 (normal ≤ 8) cm H2O. Cardiac examination was unremarkable, and there were bibasilar crackles on lung auscultation. She had bilateral pedal pitting edema. This is her second admit for these symptoms.

In the emergency department, test results for electrolyte levels and renal function were within normal limits. An electrocardiogram showed sinus rhythm and left ventricular hypertrophy. An echocardiogram showed an ejection fraction of 56%, concentric left ventricular hypertrophy with no substantial valvular abnormalities.



Which of the following would be the best treatment option for this patient?

- Add digoxin
- Change lisinopril to irbesartan
- Add spironolactone
- Add sacubitril/valsartan



Which of the following would be the best treatment option for this patient?

- Add digoxin
- Change lisinopril to Irbesartan
- Add spironolactone
- Add sacubitril/valsartan



Key Takeaways

- Key Takeaway #1
 - Treatment of HFpEF may be dependent upon the phenotype of patient.
- Key Takeaway #2
 - Spironolactone may be considered based on the US phenytope from the TOPCAT trial. The ARNIs may play a role in HFpEF based on surrogate markers.
- Key Takeaway #3
 - Do not underestimate the effects of spironolactone on serum creatinine and potassium. Hyperkalemia is a real adverse effect with the MRAs.

