

Biosimilar Therapeutics in Hematology Malignancies — A Contemporary Review

Ali McBride, Pharm.D., M.S., BCOP, BCPS, FAzPA

Clinical Coordinator, Hematology/Oncology, The University of Arizona Cancer Center, Tucson, Ariz.

John Valgus, Pharm.D., M.H.A., BCOP Clinical Manager, Hematology/Oncology Pharmacy Services, University of North Carolina Medical Center, Chapel Hill, N.C.

Disclosure

The program chair and presenters for this continuing education activity have reported no relevant financial relationships, except:

- Ali McBride Hospira: Board Member/Advisory Panel; Sandoz: Board Member/Advisory Panel, Grant/Research Support
- John Valgus Amgen: Board Member/Advisory Panel; Sandoz: Board Member/Advisory Panel; Teva: Board Member/Advisory Panel



Objectives

- Analyze Food and Drug Administration (FDA) guidance documents and discuss the approval process for biosimilars.
- Describe current applications for the use of biosimilars in patients with hematology malignancies.
- Evaluate current clinical practice guidelines for the use of biosimilars in oncology and potential shortcomings.
- Describe desired therapeutic outcomes for biosimilars.



The Biosimilar Scenario

- As head of your institutional Pharmacy and Therapeutics Committee, you have been tasked to lead your institution through the process of whether or not to add a biosimilar to your formulary
- This will include evaluating contract pricing for each agent evaluated, making decisions on which products will be on formulary, incorporation of these agents into the electronic medical record, and rolling out communication and education for medical staff and patients
- What process will you utilize to lead your team through this process?



Audience Response Question #1

Which of the following Acts created an abbreviated FDA approval process for biosimilars in the United States?

- Food, Drug, and Cosmetic Act
- Public Health Services Act
- Drug Price Competition and Patent Term Restoration Act
- Biologics Price Competition and Innovation Act



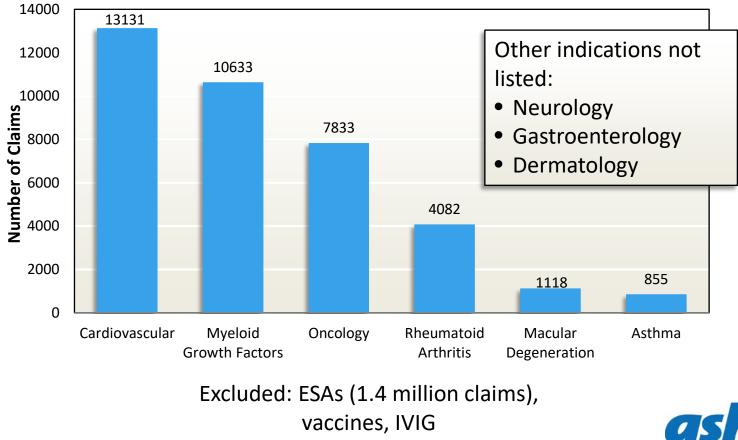
Why Are Biologics Important?

Table 4.Top 15 Drugs by Expenditures in Clinics in 2014

Drug (Brand Name)	2013 Expenditures (\$ Thousands)ª	Percent Change in 2013 ^b	2014 Expenditures (\$ Thousands) ^c	Percent Change in 2014 ^d
Infliximab (Remicade)	2,670,580	7.1	2,245,189	12.8
Pegfilgrastim (Neulasta)	2,577,038	2.4	2,044,069	4.9
Epoetin alfa (Procrit, Epogen)	2,598,126	5.2	2,033,361	5.8
Rituximab (Rituxan)	2,307,286	5.1	1,779,743	3.5
Bevacizumab (Avastin)	2,097,323	2.5	1,680,714	7.5
Ranibizumab (Lucentis)	1,707,227	15.3	1,342,183	5.8
Trastuzumab (Herceptin)	1,538,357	4.6	1,270,581	10.9
Denosumab (Xgeva, Prolia)	932,431	27.2	824,607	21.7
Pemetrexed (Alimta)	932,188	5.8	715,352	5.1
Immune globulin ^e	517,412	13.1	488,254	32.5
Varicella vaccine (Varivax, Zostavax)	592,886	-30.7	476,574	4.1
Influenza virus vaccines ^f	617,999	117.8	475,613	14.5
Pneumococcal vaccine (Prevnar,				
Prevnar 13)	637,430	3.4	460,824	-0.2
Natalizumab (Tysabri)	412,975	204.2	424,361	277.4
HPV vaccine for types 6,11,16,18				
(Gardasil)	523,209	14.8	420,850	-0.6
All others	21,997,663	7.0	19,335,538	20.6
Total	42,660,130	7.6	36,017,813	15.5

Therapeutic Uses of Biologics

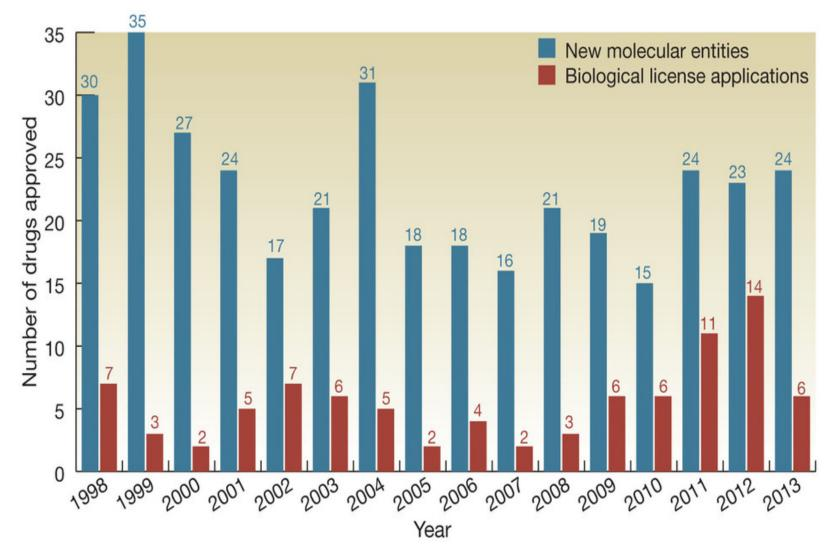
Analysis of 5% Sample of CMS Claims, 2008 Outpatient Procedures BSA PUF



"Outpatient_Proc." *BSA Outpatient Procedures PUF*. Centers for Medicare and Medicaid Services, 18 July 2012. Web. 10 Oct. 2016. Data available at: http://cms.gov/Research-Statistics-Data-and-Systems/Statistics-Trends-and-Reports/BSAPUFS/Outpatient_Proc.html.



Trends in FDA Approval



Rationale for Biosimilars

- The Biologics Price Competition and Innovation Act was enacted to increase competition with biological medications
- Competition will lead to:
 - Decreased prices (or overall expenditures)
 - Increased innovation



Biological (Biologic) Definition

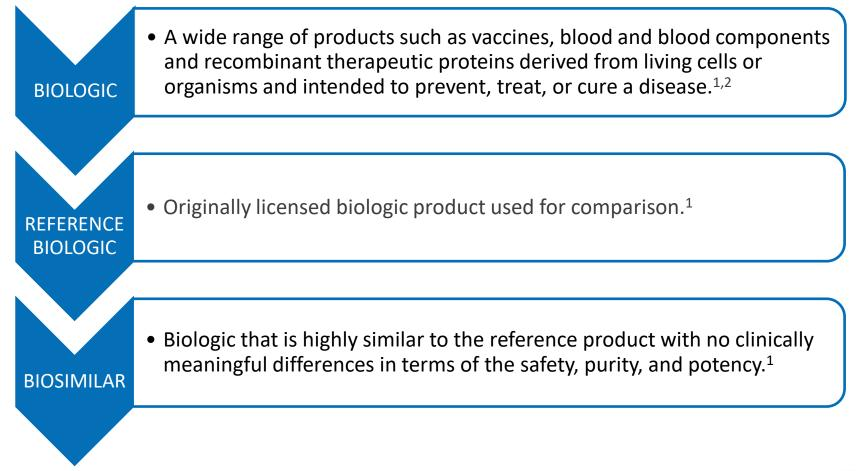
"Biological product" means:

- A virus, therapeutic serum, toxin, antitoxin, vaccine, blood, blood component or derivative, allergenic product, or analogous product, or arsphenamine or derivative of arsphenamine (or any other trivalent organic arsenic compound)
- Applicable to the prevention, treatment, or cure of a disease or condition of human beings (Public Health Service Act Section 351(i))
- Biological products also meet the definition of either a drug or device under Sections 201(g) and (h) of the Federal Food, Drug, and Cosmetic Act (FD&C Act).



"Classification of Products as Drugs and Devices and Additional Product Classification Issues." *Classification of Products as Drugs and Devices and Additional Product Classification Issues*. Food and Drug Administration, 15 Jan. 2016. Web. 10 Oct. 2016.

Biologic Definitions







Small Molecules vs. Biologics

	Small Molecule Drugs	Biologics	
Size (MW)	Small (<1,000 Daltons)	Large (>10,000 Daltons)	
Source	Chemical synthesis	Cultures of living cells	
Structure	Simple, well defined, independent of manufacturing process	Complex (heterogeneous), defined by the exact manufacturing process	
Characterization	Easy to characterize	Cannot be characterized completely	
Immunogenicity	Mostly non-immunogenic	Immunogenic	
	Atorvastatin	Trastuzumab	
Example	$\begin{bmatrix} HO + GO +$	Trastuzumab MW = 185,000	

Evolution of Biosimilar Approval Pathway in U.S.

Two federal laws for the approval of <u>pharmaceuticals</u> in the United States

Food, <u>Drug</u>, and Cosmetic Act (FDCA)
New drug application (NDA)
Abbreviated NDA (ANDA)
Public Health Service Act (PHSA)
<u>Biologics</u> license application (BLA)

Most biologics approved under PHSA

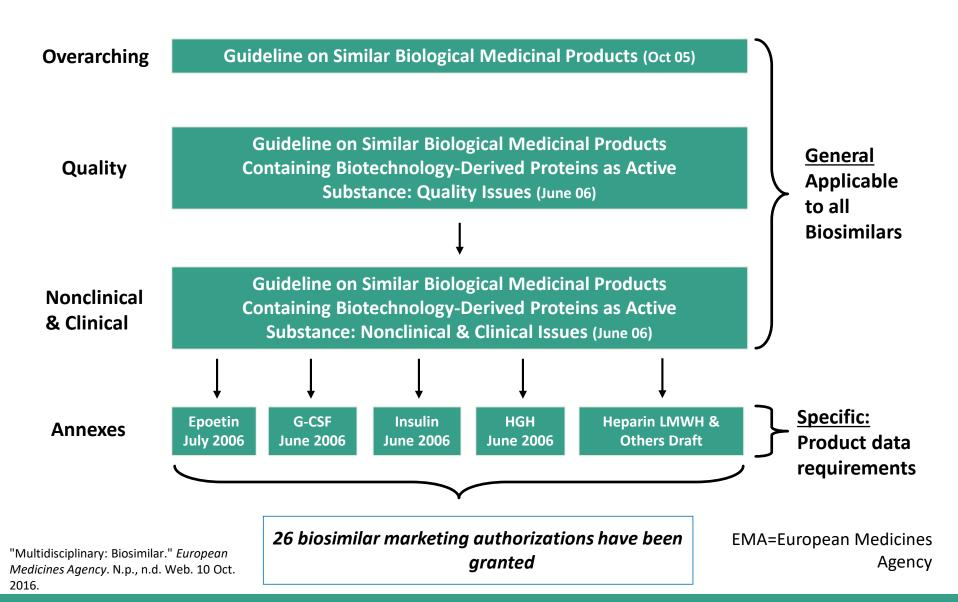
Drug Price Competition and Patent Term Restoration Act (aka Hatch Waxman Act) of 1984 does not apply

Biologics Price Competition and Innovation Act (BPCI) of 2009 <u>created an</u> <u>abbreviated FDA approval pathway for biosimilars</u>

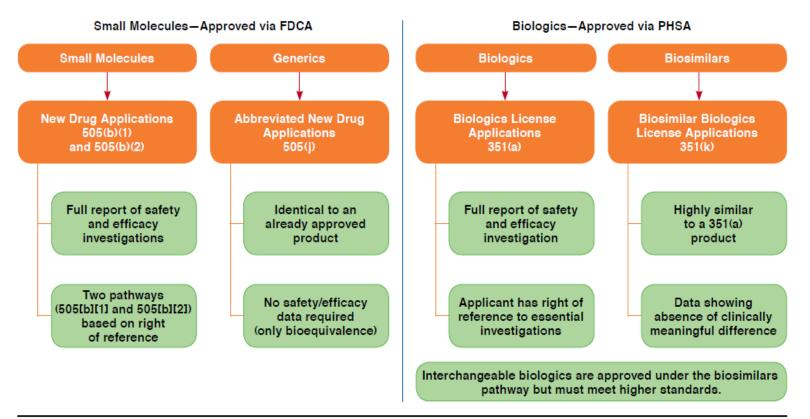
Full interpretation and implementation still pending

According to the FDA, "drugs" are different from "biologics"

EMA Model: Biosimilar Regulations



Regulatory Pathways for Drugs and Biologics

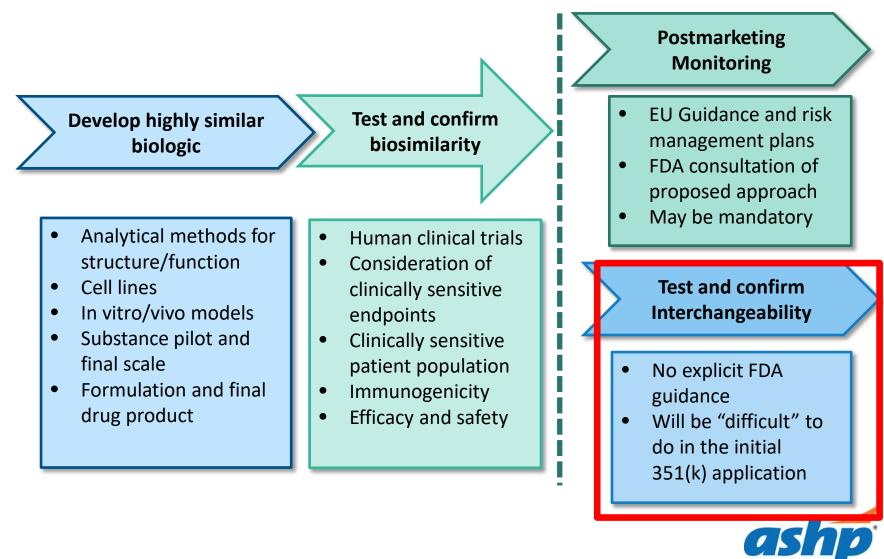


Note: For historical reasons, a few biological products are currently approved under the FDCA. However, under the BPCI Act, all biological products will be approved under the PHSA beginning in 2020.

BPCI Act=Biologics Price Competition and Innovation Act; FDCA=Food, Drug, and Cosmetic Act; PHSA=Public Health Service Act.



Biosimilar Development Approach Implementation



Clinical Meeting & Exhibition

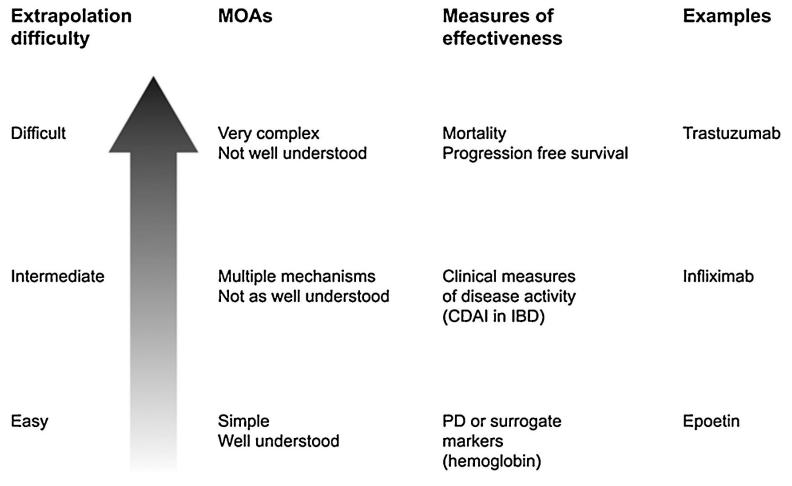
McCamish M & Woollett G. *Clin Pharmacol Ther*. 2012;91:405-17. "Biosimilars: Additional Questions and Answers Regarding Implementation of the Biologics Price Competition and Innovation Act of 2009." *Food and Drug Administration* (n.d.): n. pag. May 2015. Web. 10 Oct. 2016.

Extrapolation

- From "Biosimilars: what clinicians should know"
 - "Extrapolation of efficacy and safety data to other indications of the reference product that have not been investigated during the clinical development of the biosimilar always requires convincing scientific justification, which should address the mechanism of action, toxicities, and immunogenicity in each indication of use."



Extrapolation Review





Agarwal AB, McBride A. Crit Rev Oncol Hematol. 2016;104:98-107.

Audience Response Question #2

Which if to following definitions accurately describes the current FDA view on biosimilar interchangeability?

- Biosimilar to the U.S.-licensed reference biological product and can be expected to produce the same <u>pharmacodynamic</u> result as the reference product in any given patient
- Biosimilar to the U.S.-licensed reference biological product and can be expected to produce the same <u>pharmacokinetic</u> result as the reference product in any given patient
- Biosimilar to the U.S.-licensed reference biological product and can be expected to produce the same <u>immunogenicity</u> result as the reference product in any given patient
- Biosimilar to the U.S.-licensed reference biological product and can be expected to produce the same <u>clinical</u> result as the reference product in any given patient



Interchangeability Definition

- Interchangeability definition
 - "Biosimilar to the U.S.-licensed reference biological product and can be expected to produce the same clinical result as the reference product in any given patient."
 - "For a biological product that is administered more than once to an individual, the risk in terms of safety or diminished efficacy of alternating or switching between use of the biological product and the reference product will not be greater than the risk of using the reference product without such alternation or switch"



"H.R.3590 Patient Protection and Affordable Care Act (Enrolled Bill [Final as Passed Both House and Senate] -ENR." *Food and Drug Administration*(n.d.): n. pag. Food and Drug Administration. Web. 10 Oct. 2016. <http://www.fda.gov/downloads/drugs/guidancecomplianceregulatoryinformation/ucm216146.pdf>.

Interchangeability

Safety standards for determining interchangeability

- Major risk is immunogenicity
- Residual questions about diminished efficacy or increased immune-related reactions
- Will be "difficult" in the initial 351(k) application due to the sequential nature of the assessment
 - Immune reactions are highly variable and sensitive to many different factors
 - Data package to be submitted will generally not be sufficiently sensitive to detect rare/serious adverse events



"H.R.3590 Patient Protection and Affordable Care Act (Enrolled Bill [Final as Passed Both House and Senate] -ENR." *Food and Drug Administration*(n.d.): n. pag. Food and Drug Administration. Web. 10 Oct. 2016. <http://www.fda.gov/downloads/drugs/guidancecomplianceregulatoryinformation/ucm216146.pdf>.

FDA Purple Book

- Lists biological products approved by FDA and dates of approval
- Lists approval pathway: e.g., 351(a), 351(k)
- Lists if a biosimilar is interchangeable
- Defines exclusivity period

"Purple Book: Lists of Licensed Biological Products with Reference Product Exclusivity and Biosimilarity or Interchangeability Evaluations." *Purple Book: Lists of Licensed Biological Products with Reference Product Exclusivity and Biosimilarity or Interchangeability Evaluations*. Food and Drug Administration, 27 Sept. 2016. Web. 10 Oct. 2016.



Biosimilar Implications in Hematology



Audience Response Question #3

Which of the following reference biologics has an approved biosimilar available currently in the United States?

- Filgrastim
- Pegfilgrastim
- Trastuzumab
- Rituximab



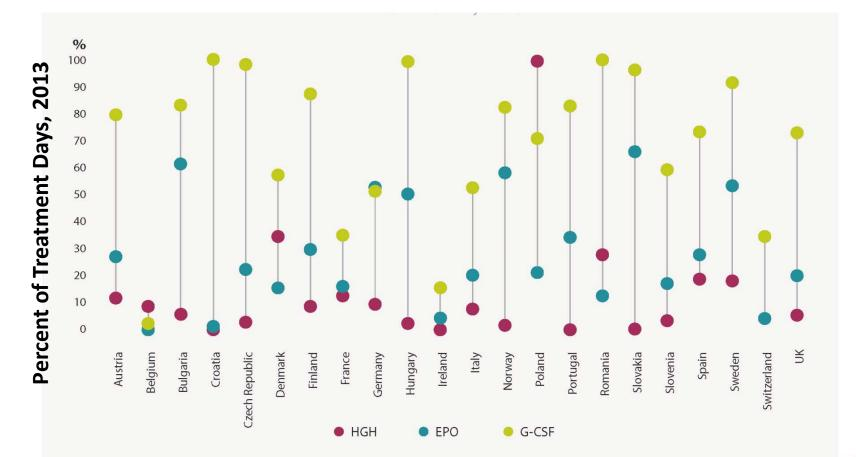
European Biosimilars Experience

Active Substance	Products	Approval
Epoetin alfa	Abseamed Binocrit Epoetin Alfa Hexal	8/2007 8/2007 8/2007
Epoetin zeta	Retacrit Silapo	12/2007 12/2007
Filgrastim	Accofil Biograstim Filgrastim Hexal Grastofil Nivestim Ratiograstim Tevagrastim Zarzio	9/2014 9/2008 2/2009 10/2013 6/2010 9/2008 9/2008 2/2009
Follitropin alfa	Bemfola Ovaleap	3/2014 9/2013
Infliximab	Inflectra Remsima	9/2013 9/2013
Insulin glargine	Abasaglar/Abasria	9/2014
Somatropin	Omnitrope	4/2006



"European Public Assessment Reports." *European Medicines Agency Biosimilar Medicinal Prducts*. European Medicines Agency, n.d. Web. 10 Oct. 2016. ">http://www.ema.europa.eu/ema/index.>.

Biosimilars Market Uptake in Europe



"Assessing Biosimilar Uptake and Competition in European Markets." (2014): n. pag. Oct. 2014. Web. 11 Oct. 2016. https://www.imshealth.com/files/web/IMSH%20Institute/Healthcare%20Briefs/Assessing_biosimilar_uptake_and_competition_in_European_markets.pdf>.



Biosimilars in the US

Brand Name	INN	Manufacturer	aBLA submitted
Zarxio™	filgrastim-sndz	Sandoz	7/2014
	Pegfilgrastim-sndz	Sandoz	11/18/2015
Remsima®	infliximab	Celltrion Inc.	8/2014
	pegfilgrastim	Apotex Inc.	12/2014
Retacrit™	epoetin zeta	Hospira	1/2015
Grastofil™	filgrastim	Apotex Inc.	2/2015



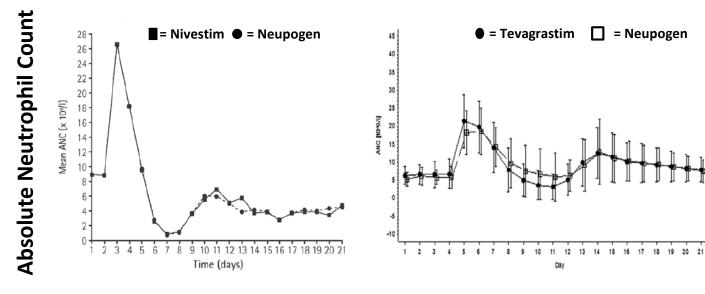
"Biosimilar News." *Home*. GaBi Online, n.d. Web. 11 Oct. 2016. http://www.gabionline.net/Biosimilars/News.

Filgrastim (Tevagrastim) in Europe

- Recombinant human G-CSF produced via E. coli
- Two Phase I studies compared it to reference product
- Clinical efficacy comparison to reference product in patients receiving up to 4 cycles of chemotherapy
 - Comparable efficacy
 - No immunogenicity findings
- Safety evaluations found no clinically meaningful differences in adverse effect profile



Head-to-Head Oncology Trials



- Nivestim vs Neupogen¹
- 279 patients (2:1)
- Breast cancer chemotherapy
- Tevagrastim vs Neupogen²
- 240 patients (2:1)
- Lung cancer chemotherapy



1. Waller CF, et al. Oncologie. 2010;33(10):504-511.

2. Gatzemeier U, et al. J Thorac Oncol. 2009;4(6):736-740.

Available G-CSFs in the US and Approved Indications

	Filgrastim	Tbo-filgrastim	Filgrastim-sndz	Pegfilgrastim
Approval Pathway	BLA	BLA	Biosimilar 351(k)	BLA
Reference Product	None	None	Filgrastim	none
Cancer patients receiving myelosuppressive chemotherapy	✓	✓	✓	✓
Patients with acute myeloid leukemia receiving induction or consolidation chemotherapy	✓		✓	
Cancer patients receiving bone marrow transplant	✓		✓	
Patients undergoing peripheral blood progenitor cell collection and therapy	\checkmark		✓	
Patients with severe chronic neutropenia	\checkmark		\checkmark	



Tbo-Filgrastim: US Approval

- Filed as a Biologic License Application rather than the biosimilar pathway
- Approved in US in 2012 as tbo-filgrastim
- Included in 2014 NCCN Guidelines for Myeloid Growth Factors
- Dosing and duration considered to be same as for filgrastim
- Indicated for decreasing duration of SN in nonmyeloid malignancies receiving myelosuppressive chemotherapy
- No indication in BMT/SCM

"Drugs@FDA: FDA Approved Drug Products." *Drugs@FDA: FDA Approved Drug Products.* Food and Drug Administration, 2012. Web. 11 Oct. 2016. <https://www.accessdata.fda.gov/scripts/cder/drugsatfda/index.cfm?fuseaction=Sea rch.DrugDetails>. National Comprehensive Cancer Network (NCCN). Myeloid growth factors version 2.2014. 2014 Feb 2; National Comprehensive Cancer Network.



Biosimilar Filgrastim

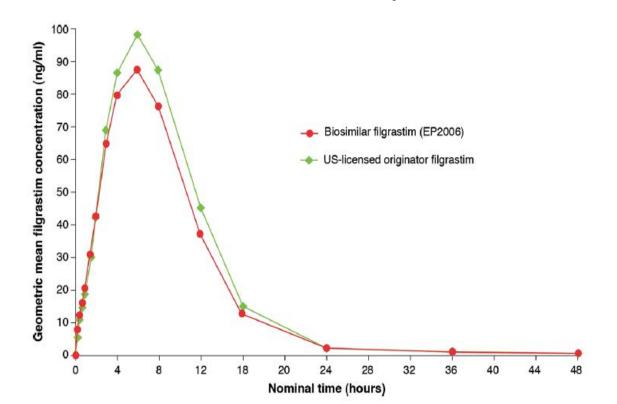
- Data to support the demonstration of biosimilarity
 - Analytical data
 - Animal studies
 - Clinical studies
 - o Immunogenicity
 - o PK/PD
 - \odot Clinical efficacy and safety

"BLA 125553 EP2006, a Proposed Biosimilar to Neupogen[®] (filgrastim) Sandoz Inc., a Novartis Company." (n.d.): n. pag. Jan. 2015. Web. 11 Oct. 2016. "FDA Oncologic Drugs Advisory Committee Meeting: Zarxio (filgrastim)." (2015): n. pag. 27 Jan. 2015. Web. 11 Oct. 2016.



Comparability of Biosimilar Filgrastim with Reference Filgrastim

Pharmacokinetic Analysis



Controversies about Biosimilars

- The WMDA recommends"... that biosimilars not be used for mobilization in normal donors unless the donor is follow on study."
- 1. Is there data to support the use of biosimilar growth factor in transplant
- 2. What data exists for biosimilar growth in engraftment

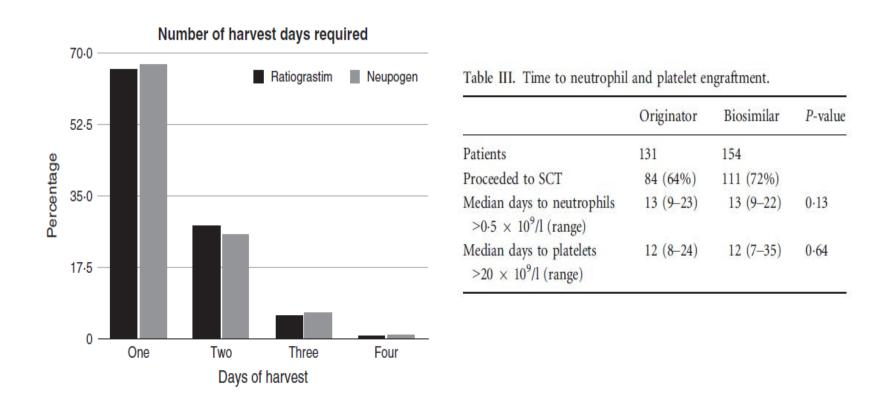


Biosimilars in Mobilization

- Ratiograstim granted EU approval as a biosimilar in 2008
- There were few publications evaluating the use of a biosimilar in stem cell mobilization
- Retrospective analysis was evaluated in 131 patients who underwent autologous stem cell mobilization



Biosimilars in Mobilization



Biosimilar G-CSF - Mode and dose for autologous hematopoietic stem cell mobilization

References	Type of Transplant	Biosimilar	Dose (µg/kg/ day)	ММ	NHL	HL	AML / ALL	GCT
Publicover A. et al. (2013)	Auto	Ratiograstim [®] / Ref. G-CSF + Chemo	NA	76	65	13	-	-
Kirchner H. (2011)	Auto	Ratiograstim [®] + Chemo	NA	7	11	1	-	1
Sammassimo S. et al. (2011)	Auto	Tevagrastim [®] + Chemo	300µg/ day	6	8	1	-	-
Sever M. et al. (2012)	Auto	Tevagrastim®	10	-	-	-	-	-
Andreola G. et al. (2012)	Auto	Tevagrastim [®] + Pleri + Chemo	10	8	4	2	-	-
Lanza F. et al. (2012)	Auto	Tevagrastim [®] + Pleri + Chemo	NA	81	105	25	-	-
Lazlo D. et al. (2012)	Auto	Ref. G-CSF / Tevagrastim® + Pleri + Chemo	10	10	10	1	-	-
Morabito L. et al. (2012)	Auto	Ref. G-CSF / Tevagrastim [®] + Pleri	10	3	1	-	-	-
Total				191	204	43	-	1

Auto - Autologous mobilization; Auto*- Autologous transplantation; Pleri - Plerixafor; Ref. G-CSF - Reference G-CSF (Neupogen®, Amgen); Chemo-Chemotherapy; MM - Multiple Myeloma; NHL - Non Hodgkin Lymphoma; HL - Hodgkin's Lymphoma; AML / ALL - Acute Myeloid Leukemia / Acute Lymphoblastic Leukemia; ** - Acute Lymphoblastic Leukemia ; GCT- Relapsed Germ cell tumors

Biosimilar G-CSF - Mode and dose for autologous hematopoietic stem cell mobilization

References	Type of Transplant	Biosimilar	Dose (µg/kg/ day)	MM	NHL	HL	AML / ALL	GCT
Czerw T. et al. (2012)	Auto *	Filgrastim-sndz/Ref. G- CSF	5	55	-	-	-	-
Dmoszynska A. et al. (2012)	Auto	Filgrastim-sndz/Ref. G- CSF + Chemo	10	23	14	13	4	-
Yafour N. et al. (2013)	Auto	Filgrastim-sndz/ Ref. G- CSF	NA	4	-	6	-	-
Kotwica K. et al. (2012)	Auto *	Filgrastim-sndz + Chemo	NA	12	4	6	1	-
Gopcsa L. et al. (2013)	Auto	Filgrastim-sndz + Chemo	NA	11	8	2	-	-
Ostuni A. et al. (2013)	Auto	Filgrastim-sndz + Chemo	10	11	22	9	2 (1+1**)	-
De Giorgi U. et al. (2012)	Auto	Filgrastim-sndz + Chemo	NA	-	-	-	-	22
Lefrere F. et.al. (2011)	Auto	Filgrastim-sndz + Chemo	5 -10	19	21	-	-	-
Total				135	69	36	7	22

Auto - Autologous mobilization; Auto*- Autologous transplantation; Pleri - Plerixafor; Ref. G-CSF - Reference G-CSF (Neupogen®, Amgen); Chemo-Chemotherapy; MM - Multiple Myeloma; NHL - Non Hodgkin Lymphoma; HL - Hodgkin's Lymphoma; AML / ALL - Acute Myeloid Leukemia / Acute Lymphoblastic Leukemia; ** - Acute Lymphoblastic Leukemia ; GCT- Relapsed Germ cell tumors

Clinical Practice Guidelines for Biosimilars



Biosimilar Market

Approved Biosimilars

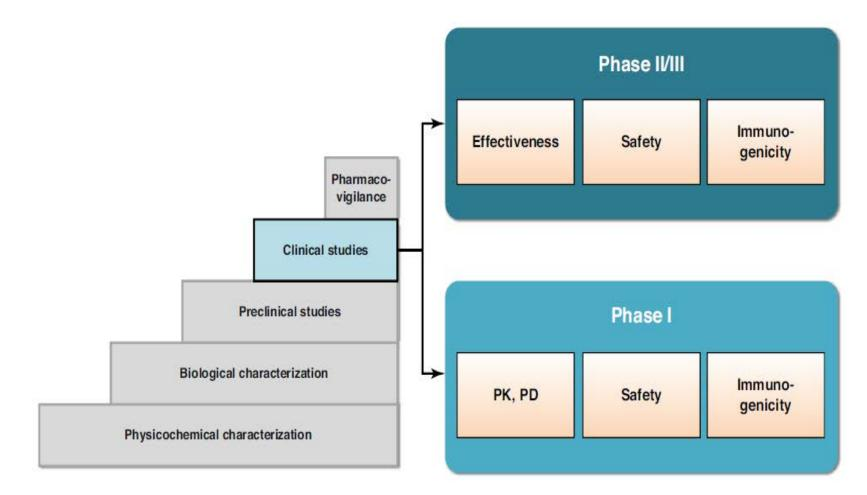
- Adalimumab-atto (Amjevita)
 - Approved September 23,2016
- Infliximab-dyyb (Inflectra)
 - Approved April 7, 2016
- Filgrastim-sndz (Zarxio)
 - Approved March 6, 2015

Biosimilars in Development

- Filgrastim Apotex
- Pegfilgrastim Apotex
- Filgrastim- Spectrum
- Rituximab
- Pegfilgrastim Sandoz
- Bevacizumab
- Trazstuzumab -Samsung
- Epoetin alfa



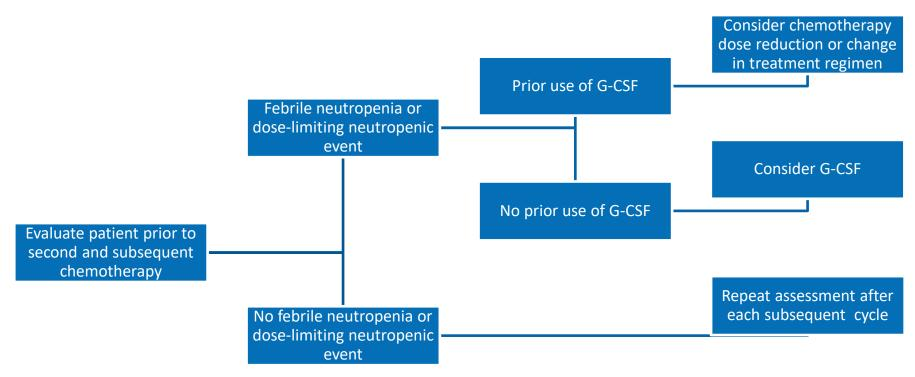
Clinical Studies





Li EC, et al. *Drug Discov Today*. 2015;20(S2):1-9. "Biosimilars." *Biosimilars*. Food and Drug Administration, 17 Nov. 2015. Web. 11 Oct. 2016. <http://www.fda.gov/Drugs/GuidanceComplianceRegulatoryInformation/Guidances/ucm290967.htm>.

Guideline Recommendations



- Febrile neutropenia is defined as a single temperature ≥ 38.3 degrees Celsius or ≥ 38 degrees Celsius for over 1 hour
- Neutropenia: <500 neutrophils/mcL or <1000 neutrophils/mcL and a predicted decline to ≤500 neutrophils/mcL over the next 48 hours
- G-CSF refers to the following approved agents: filgrastim, filgrastim-sndz, tbo-filgrastim, and pegfilgrastim
- Dose-limiting neutropenic event could be a nadir count or day of treatment count that could otherwise impact planned dose of chemotherapy



Clinical Guideline Incorporating Biosimilars

Indication	Recommendation			
G-CSF for prophylaxis of febrile neutropenia and maintenance of scheduled dose delivery	Filgrastim (Category 1); tbo-filgrastim (Category 1); filgrastim-sndz (Category 1); pegfilgrastim (Category 1)			
Myeloid growth factors for therapeutic use and maintenance of scheduled dose delivery	Filgrastim; filgrastim-sndz; sargramostim			
Mobilization of hematopoietic progenitor cells in autologous setting	 Single agent growth factor Filgrastim; filgrastim-sndz; tbo-filgrastim Combination chemotherapy followed by MGF Filgrastim; filgrastim-sndz; tbo-filgrastim Concurrent MGF Filgrastim/filgrastim-sndz + sargramostim MGF + plerixafor Filgrastim; filgrastim-sndz; tbo-filgrastim 			

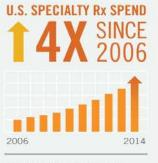


Adapted from: Version 2.2016 National Comprehensive Cancer Network Guidelines Myeloid Growth Factors.

THE NEED FOR U.S. BIOSIMILARS

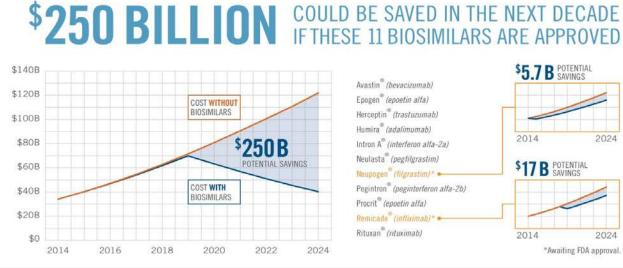
EXPRESS SCRIPTS[®]

Generic drugs were introduced 30 years ago, saving billions of dollars, improving patient access and changing healthcare forever. Biosimilars now hold the same potential.




BY 2018, SPECIALTY DRUGS WILL ACCOUNT FOR:





Avastin[®] (bevacizumab) Epogen[®] (epoetin alfa) Herceptin[®] (trastuzumab) Humira[®] (adalimumab) Intron A® (interferon alfa-2a) Neulasta[®] (pegfilgrastim) Neupogen® (filgrastim)* Pegintron[®] (peginterferon alfa-2b) Procrit[®] (epoetin alfa) Remicade" (infliximab)* Rituxan[®] (rituximab)





*Awaiting FDA approval.



Japan

Biosimilars have been lowering healthcare costs around the globe since 2006 with no related safety issues.



WE NEED A CLEAR PATH FORWARD IN THE U.S.



FDA APPROVAL

LAW

NO UNNECESSARY HURDLES IN STATE SUBSTITUTION LAWS



EASY-TO-USE NAMING STRUCTURE

For the latest Express Scripts research, visit: http://Lab.Express-Scripts.com.

© 2014 Express Scripts Holding Company, All Rights F



'Biosimilars Market in the US - 2015 - HealthCare Recruiters International." Biosimilars Market in the US – 2015. HealthCare Recruiters International, 30 Sept. 2015. Web. 11 Oct. 2016. http://www.hcrnetwork.com/biosimilars-market-in-the-us-2015/>.

PBM Formulary Impact

Category	Medication Name	Change	
	Filgrastim	Excluded	
Neutropenia	Filgrastim-sndz	Replace filgrastim	
	Dasatinib (Sprycel [®])	Excluded	
Cancer	Imatinib (Gleevec [®])	Excluded	
Curreer	Imatinib	Replace Gleevec [®]	
	Nilotinib (Tasigna®)	Step therapy; step 1 medication: imatinib	



"UnitedHealth's 2017 Formulary to Support Generic and Biosimilar Drugs." *AJMC*. AMJC, 23 Sept. 2016. Web. 11 Oct. 2016. http://www.ajmc.com/newsroom/unitedhealths-2017-formulary-to-support-generic-and-biosimilar-drugs.

Therapeutic Outcomes for Biosimilars




Oncologic Indications

- Therapeutic intent
 - Outcomes based on overall survival and increased efficacy
- Outcomes based on numerous studies with different treatment regimens
 - Timing and type of regimen play a role in treatment
- Numerous chemotherapy regimens in combination may vary outcomes based on disease state at initial diagnosis
- Large quantities of studies may be used in the off-label indications



The Next Big Decision!





Extrapolation in Rituximab

- From "Biosimilars: what clinicians should know"
 - "Extrapolation of efficacy and safety data to other indications of the reference product that have not been investigated during the clinical development of the biosimilar always requires convincing scientific justification, which should address the mechanism of action, toxicities, and immunogenicity in each indication of use."
- With a rituximab biosimilar can we extrapolate:
 - From non-malignant use (e.g. RA) to lymphoma?
 - From use in lymphoma to autoimmune disease?
 - From single agent to combination?
 - From combination to single agent?

Rituximab

- Rituximab is a chimeric monoclonal antibody against the protein CD20, which is primarily found on the surface of immune system B cells
- Rituximab destroys B cells and is therefore used to treat diseases that are characterized by excessive number of B cells, overactive B cells, or dysfunctional B cells
- This includes many lymphomas, leukemias, transplant rejections, and autoimmune disorders
- The originator product, Roche's MabThera/Rituxan (rituximab), was approved by the US Food and Drug Administration (FDA) in November 1997 and by the European Medicines Agency (EMA) in June 1998



Rituximab Biosimilar Clinical Trials

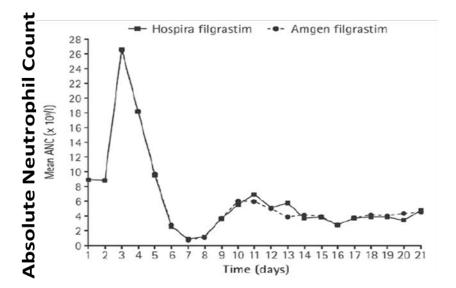
Company Name, Country	Product Name	Stage of Development
Amgen, USA	ABP 798	Biosimilar in active development, according to Amgen's Form 10-K for 2013. One of four biosimilars for oncology indications that Amgen is developing in collaboration with Actavis
Biocad, Russia*	AcellBia	Non-originator biological approved in Russia in April 2014
BioXpress Therapeutics, Switzerland	-	Biosimilar in pipeline
Boehringer Ingelheim, Germany	BI 695500	Phase I and III trials expected to be completed in June and August 2015, respectively, but halted in October 2015
Celltrion/Hospira, South Korea/USA	CT-P10	Phase I trial completed. Phase III trials for RA and lymphoma expected to be completed in January 2017 and February 2017/March 2018, respectively
Dr Reddy's Laboratories, India*	Reditux	Reditux marketed in Bolivia, Chile, India and Peru
Hetero Group, India*	Maball	'Similar biologic' approved in India in August 2015
iBio, USA	-	Rituximab produced in non-transgenic green plants. Alliance made with GE Healthcare in 2012.
Intas Biopharmaceuticals, India*	MabTas	'Similar biologic' approved in India in February 2013
Laboratorio Elea, Argentina	Novex	Medicamento biológico similar approved in Argentina in October 2013
Mabion, Poland	MabionCD20	Phase III trial in lymphoma expected to be completed in June 2016



"Biosimilars of Rituximab." *Home*. GaBi Online, 9 Sept. 2016. Web. 11 Oct. 2016. http://gabionline.net/Biosimilars/General/Biosimilars-of-rituximab.

Why May Rituximab be Different?

- Therapeutic vs supportive medication
 - May have significant impact on clinician and patient comfort with biosimilars
 - Think generics
- Lack of visible efficacy





US-Based Rituximab Biosimilar Trials

Clinical Trial	Sponsor	Initiation	Schema	Primary Endpoint
NCT01419665 ¹	Sandoz	December 2011	A Randomized, Controlled, Double-Blind Phase III Trial to Compare the Efficacy, Safety and Pharmacokinetics of GP2013 vs. MabThera® in Patients With Previously Untreated, Advanced Stage Follicular Lymphoma	Overall Response Rate
NCT02213263 ²	Pfizer	September 2014	PF-05280586 (Rituximab-Pfizer) Or MabThera® (Rituximab-EU) For The First-Line Treatment Of Patients With CD20-Positive, Low Tumor Burden, Follicular Lymphoma	Objective Response Rate
NCT02747043 ³	Amgen	May 2016	Randomized, Double-Blind Study Evaluating the Efficacy, Safety and Immunogenicity of ABP 798 Compared With Rituximab in Subjects With CD20 Positive B-Cell Non- Hodgkin Lymphoma	Objective Response Rate

1. GP2013 in the treatment of patients with previously untreated, advanced stage follicular lymphoma (ASSIST_FL). In: Clinicaltrials.gov (internet). Bethesda, MD: National Library of Medicine (US). 2011. Accessed Oct 2016. Available from:

https://clinicaltrials.gov/ct2/show/NCT01419665

2. A Study Of PF-05280586 (Rituximab-Pfizer) Or MabThera[®] (Rituximab-EU) For The First-Line Treatment Of Patients With CD20-Positive, Low Tumor Burden, Follicular Lymphoma (REFLECTIONS B328-06). In: Clinicaltrials.gov (internet). Bethesda, MD: National Library of Medicine (US). 2014. Accessed Oct 2016. Available from: https://clinicaltrials.gov/ct2/show/NCT02213263

3. Study to Access if ABP798 is Safe & Effective in Treating Non Hodgkin Lymphoma Compared to Rituximab (JASMINE) In: Clinicaltrials.gov (internet). Bethesda, MD: National Library of Medicine (US). 2016. Accessed Oct 2016. Available from:

https://clinicaltrials.gov/ct2/show/NCT02747043



Bevacizumab

- Bevacizumab is a humanized monoclonal antibody; it inhibits angiogenesis (the formation of new blood vessels) by blocking the action of vascular endothelial growth factor A (VEGF-A)
- The originator product, Roche's bevacizumab, was approved by the US Food and Drug Administration (FDA) in February 2004 and by the European Medicines Agency (EMA) in January 2005
- The patents on brand-name bevacizumab are set to expire in Europe in January 2022 and in the US in July 2019; there are estimated to be around 15 biosimilars of bevacizumab in development



Biosimilars and Non-originator Biologicals of Bevacizumab in Development

Company name	Product name	Stage of development
Amgen/Allergan, USA	ABP 215	Phase III trial completed in September 2015
AstraZeneca/Fujifilm Kyowa Kirin Biologics, USA/Japan		50:50 joint venture established August 2015. Phase I trial started in November 2014
Biocad, Russia*	BCD-021	Phase III trials in lung cancer and wet AMD expected to be completed in November 2015 and February 2017, respectively
BioXpress Therapeutics, Switzerland	-	Biosimilar in pipeline
Boehringer Ingelheim, Germany	BI 695502	Phase III trial in lung cancer expected to be completed in March 2019
Oncobiologics/Viropro, USA	-	Biosimilar collaboration agreement signed in February 2013 for 6 biosimilars
Pfizer, USA	PF-06439535	Phase III trial in lung cancer started in February 2019



"Biosimilars of Bevacizumab." GaBi Online. 16 Feb. 2014. Web. 11 Oct. 2016. http://www.gabionline.net/Biosimilars/General/Biosimilars-of-bevacizumab>.

Considerations for P&T Committee Members Evaluating Biosimilars for Formulary Inclusion

Clinical Considerations

- Indications
- Evaluation of efficacy and safety using available data
- Immunogenicity

Product Considerations

- Nomenclature
- Manufacturing and supply chain considerations
- Packaging, labeling, and storage

Institutional Considerations

- Substitutions and interchangeability
- Therapeutic interchange
- Transition of care
- Pharmacovigilance
- Cost
- Reimbursement
- Provider and patient education
- Information technology



Summary

- Biosimilars are forecasted to have a major impact in the management of hematologic malignancies
- Biosimilars used in supportive care and those used in the treatment of hematologic malignancies bring unique challenges to those evaluating their role in therapy
- It is imperative that health-system pharmacists are knowledgeable about the intricacies of the biosimilar pathway in order to make the best decisions





