Preparing for Change: Antimicrobial Stewardship in Ambulatory Care

Heather M. Draper, Pharm.D., BCPS

Clinical Specialist, Emergency Medicine

Mercy Health Saint Mary's

Grand Rapids, Michigan











Disclosure

Faculty have nothing to disclose.





Objectives

- Discuss proposed regulatory standards for antimicrobial stewardship in the ambulatory care setting and describe an effective interprofessional antimicrobial stewardship team to meet or exceed the standards.
- Utilize antimicrobial surveillance data to identify potential targets for antimicrobial stewardship activities in the ambulatory care setting.
- Design innovative strategies for antimicrobial stewardship in the ambulatory care setting, including collaborative practice agreements and local prescribing guidelines.

Emerging Antimicrobial Resistance in the Community

MRSA, ESBL, and MDRSP!
Oh My!









Time for a Poll

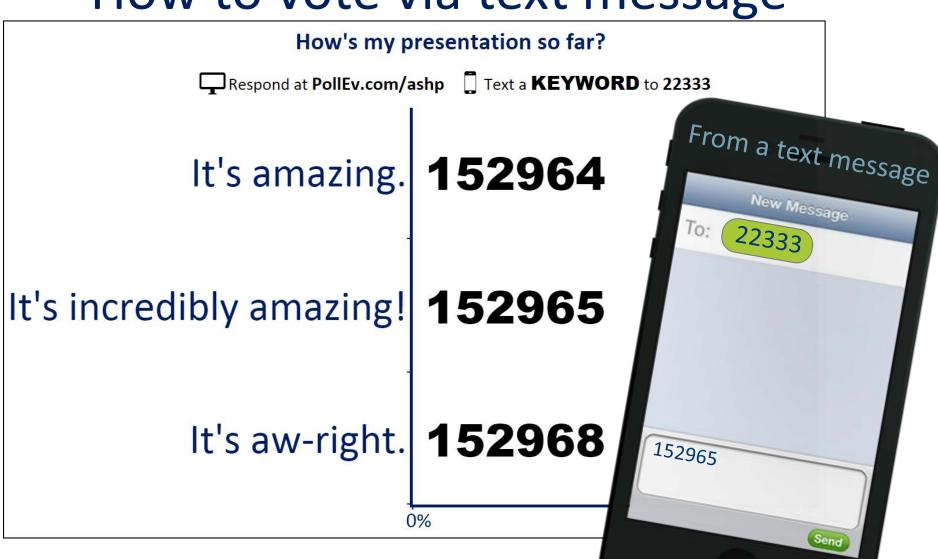
How to vote via the web or text messaging







How to vote via text message





How to vote via the web







Question1: Which of the following regarding drug resistant *Streptococcus pneumoniae* is true?

- Easily spread through direct contact
- Most commonly isolated in college aged patients (i.e., 18 to 25 years)
- Frequently resistant to azithromycin
- Remains highly susceptible to penicillin

Question 1



1

Install the app from pollev.com/app

2

Make sure you are in Slide Show mode

Still not working? Get help at <u>pollev.com/app/help</u>

or

Open poll in your web browser





Antimicrobial Resistance in the Community

No longer limited to the "sickest" patients

 Rate of resistance increasing in the community faster than the hospital setting in some cases

 Commonly prescribed antimicrobials are becoming clinically insignificant





Community-Acquired Methicillin-Resistant Staphylococcus aureus (CA-MRSA)

 1990s: Methicillin Resistant Staphylococcus aureus (MRSA) isolated in community-based patients with no risk factors/history

- Produces exotoxin via Panton-Valentine leukocidin gene
 - Associated with increased virulence
 - Rarely seen in other strains of MRSA
 - Causes necrosis and lesions of the skin and mucosa





Community-Acquired Methicillin-Resistant Staphylococcus aureus (CA-MRSA)

- CA-MRSA most commonly associated with skin and soft tissue infections
- Can also cause hemorrhagic and/or necrotizing pneumonia and necrotizing fasciitis
- Easily spread through direct contact





"Zithromax is the best antiviral ever invented!" —A Physician I Worked With Who Shall Remain Nameless





Erythromycin-Resistant Group A Streptococcus

- 2001: Emergence of erythromycin resistance noted in isolates obtained from throat cultures in children
 - 48% of isolates resistant in study group
 - 38% of randomly selected isolates resistant
- Resistance results from either active efflux (mef genes) or target modification (erm genes)
 - erm genes also confer lincosamide resistance

Martin JM et al. *N Engl J Med.* 2002; 346: 1200-6.

Silva-Costa C et al. Expert Rev Anti Infect Ther. 2015; 13: 615-28.





Erythromycin-Resistant Group A Streptococcus

Group A Streptococcus most commonly associated with pharyngitis

Can also cause necrotizing fasciitis and toxic shock syndrome

Easily spread via droplets and direct contact

Martin JM et al. *N Engl J Med.* 2002; 346: 1200-6.





Drug-Resistant Streptococcus pneumoniae (DRSP)

 30% of Streptococcus pneumoniae isolates are resistant to at least one antibiotic

 Frequently demonstrates resistance to penicillins and macrolides

Rates of resistance are highest in patients aged
 years and ≥ 65 years





Drug-Resistant Streptococcus pneumoniae (DRSP)

Most commonly associated with pneumonia

Can also cause otitis media, meningitis, and bacteremia

Easily transmitted via droplets





Extended-Spectrum Beta-Lactamase (ESBL)-Producing *Escherichia coli*

• Community-acquired ESBL-producing Escherichia coli rates dramatically increasing

- Community-acquired ESBL pathogens often have a different gene than "typical" ESBLproducing pathogens
 - CTX-M variant
 - Demonstrate resistance to trimethoprimsulfamethoxazole, tetracycline, gentamicin, and ciprofloxacin





Extended-Spectrum Beta-Lactamase (ESBL)-Producing *Escherichia coli*

Most commonly associated with urinary tract infection

Can also cause intraabdominal infections

Question animal
 human transmission

Easily spread through direct contact with contaminated surfaces





And the List Goes On...

Clindamycin-resistant Group B Streptococcus

• Fluconazole-resistant Candida

• Clostridium difficile

Neisseria gonorrhoeae





Question 1: Which of the following regarding drug resistant *Streptococcus pneumoniae* is true?

- Easily spread through direct contact
- Most commonly isolated in college aged patients (i.e., 18 to 25 years)
- Frequently resistant to azithromycin
- Remains highly susceptible to penicillin

Proposed Standards for Antimicrobial Stewardship











Question 2: A decreased rate in which of the following is a proposed expectation from antimicrobial stewardship in ambulatory care?

- Hospitalization for treatment of infections by 10%
- Adverse drug events attributed to antibiotics by 30%
- Inappropriate antibiotic use by 50%
- Clinical failure attributed to antibiotics by 60%

Question 2



1

Install the app from pollev.com/app

2

Make sure you are in Slide Show mode

Still not working? Get help at pollev.com/app/help

or

Open poll in your web browser





White House National Action Plan for Combating Antibiotic-Resistant Bacteria

 March 2015: The White House released a National Action Plan for Combating Antibiotic-Resistant Bacteria

 Several objectives were outlined describing the need for antimicrobial stewardship programs in <u>all</u> healthcare settings, including the community





White House National Action Plan for Combating Antibiotic-Resistant Bacteria

 A reduction in inappropriate antibiotic use by <u>50%</u> in outpatient settings is expected

- Annual reporting of antibiotic use in outpatient settings to be used to guide future interventions
 - Centers for Disease Control and Prevention (CDC)
 will set new benchmarks for prescribing



The Joint Commission Proposed Rule on Antimicrobial Stewardship (MM.09.01.01 for Ambulatory Health Care)

- Education regarding antimicrobial resistance and antimicrobial stewardship practices upon hire and annually thereafter
- Education for patients and families on the appropriate use of antimicrobials
- The organization and leadership establish an antimicrobial stewardship program as a priority





The Joint Commission Proposed Rule on Antimicrobial Stewardship (MM.09.01.01 for Ambulatory Health Care)

- An antimicrobial stewardship multidisciplinary team including the following, when available:
 - Pharmacist(s)
 - Infection disease physician
 - Infection preventionist(s)





The Joint Commission Proposed Rule on Antimicrobial Stewardship

- Antimicrobial stewardship program including the following core elements:
 - Leadership commitment
 - Accountability
 - Drug expertise
 - Action
 - Tracking
 - Reporting
 - Education





The Joint Commission Proposed Rule on Antimicrobial Stewardship

- Antimicrobial stewardship program uses protocols such as:
 - Guidelines for antimicrobial use in adults and pediatric patients
 - Assessment of Appropriateness of Antibiotics for Community-Acquired Pneumonia
 - Treatment Guidelines for Common Infections
 - "Wait-and-See" Antibiotic Protocol





The Joint Commission Proposed Rule on Antimicrobial Stewardship (MM.09.01.01 for AHC)

- The organization collects and analyzes data on its antimicrobial stewardship program, including prescribing and resistance patterns
- Action(s) for improvement based on opportunities identified through the antimicrobial stewardship program are taken





Question 2: A decreased rate in which of the following is a proposed expectation from antimicrobial stewardship in ambulatory care?

- Hospitalization for treatment of infections by 10%
- Adverse drug events attributed to antibiotics by 30%
- Inappropriate antibiotic use by 50%
- Rate of clinical failure attributed to antibiotics by 60%

Developing an Antimicrobial Stewardship Team











Question 3: Which of the following is an essential member of the antimicrobial stewardship team?

- Administrative Assistant
- Clinical Microbiologist
- Information systems specialist
- Pharmacist

Question 3



1

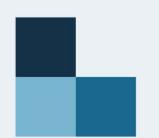
Install the app from pollev.com/app

2

Make sure you are in Slide Show mode

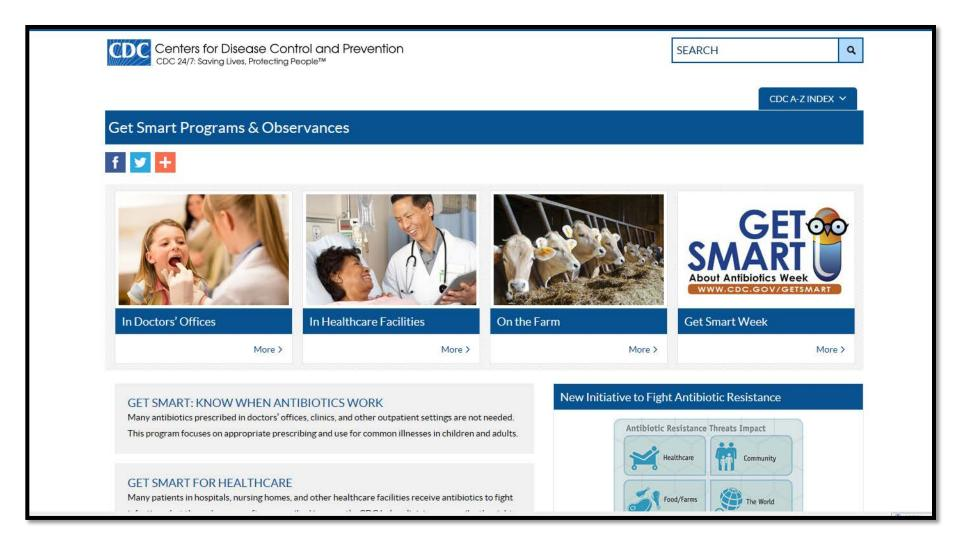
Still not working? Get help at <u>pollev.com/app/help</u>
or

Open poll in your web browser









http://www.cdc.gov/getsmart/

Centers for Disease Control and Prevention. Get Smart programs & observances.





CDC Core Elements of Antibiotic Stewardship Programs

- <u>Leadership Commitment</u>: allow for dedicated time, resources, and participation
- Accountability: assign a stewardship program leader responsible for program outcomes
- Drug Expertise: identify a pharmacist leader
- <u>Action</u>: implement at least one recommended action/intervention





CDC Core Elements of Antibiotic Stewardship Programs

Tracking: monitor prescribing and resistance patterns

 Reporting: regular reporting on antibiotic use, resistance, and outcome measures

 <u>Education</u>: educate clinicians about resistance and optimal prescribing





The Joint Commission Proposed Rule on Antimicrobial Stewardship (MM.09.01.01 for AHC)

- An antimicrobial stewardship multidisciplinary team including the following, when available:
 - Pharmacist(s)
 - Infection disease physician
 - Infection preventionist(s)





IDSA/SHEA* Guidelines for...Antimicrobial Stewardship: Team Members

- Essential: Infectious diseases physician, pharmacist, hospital administration, medical staff leadership, local providers
- Optimal: clinical microbiologist, infection control specialist, information system specialist, hospital epidemiologist





The Antimicrobial Stewardship Team in Ambulatory Care

- Physicians/Advanced Practice Providers
 - Ambulatory Care
 - Infectious Diseases

- Pharmacist(s)
 - Ambulatory Care
 - Infectious Diseases
 - Community





The Antimicrobial Stewardship Team in Ambulatory Care

Administration/Leadership

Microbiologist

Information system specialist/support

Others?





The Antimicrobial Stewardship Team in Ambulatory Care

How do we get team members to be invested?





Question 3: Which of the following is an essential member of the antimicrobial stewardship team?

- Administrative Assistant
- Clinical Microbiologist
- Information systems specialist
- Pharmacist

Identifying Targets for Antimicrobial Stewardship











Question 4: Based on surveillance data, which of the following would most benefit from targeted antimicrobial stewardship efforts?

- Epididymitis
- Meningitis
- Otitis externa
- Pharyngitis

Question 4



1

Install the app from pollev.com/app

2

Make sure you are in Slide Show mode

Still not working? Get help at <u>pollev.com/app/help</u>

or

Open poll in your web browser





Question 5: Based on surveillance data, which of the following would most benefit from targeted antimicrobial stewardship efforts?

- Amoxicillin
- Azithromycin
- Cephalexin
- Nitrofurantoin

Question 5



1

Install the app from pollev.com/app

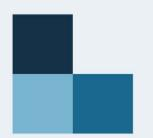
2

Make sure you are in Slide Show mode

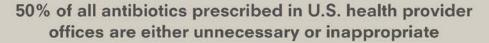
Still not working? Get help at <u>pollev.com/app/help</u>

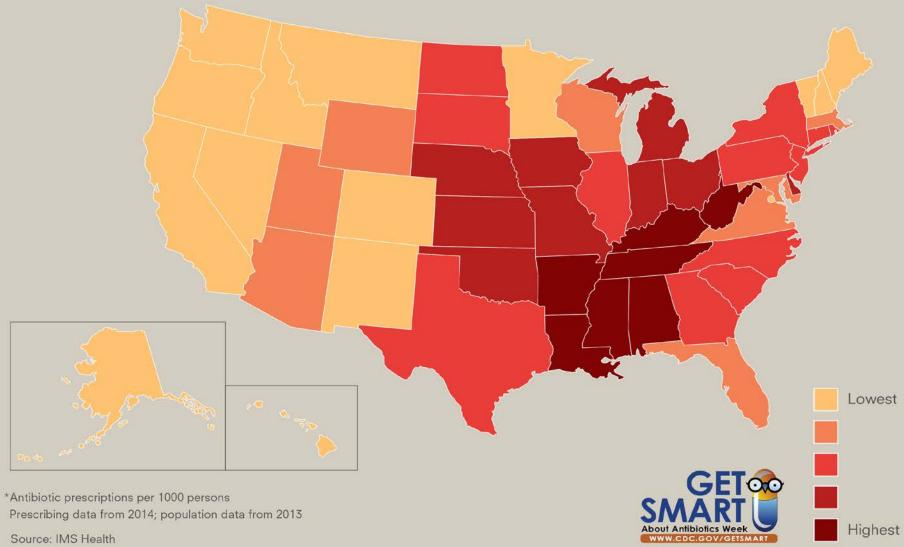
or

Open poll in your web browser



Community Antibiotic Prescribing Rates by State (2013/2014)*









Identifying Targets for Antimicrobial Stewardship

 Targets for antimicrobial stewardship should be high value, achievable, and measurable

Target 1: "Common things are common"

• Target 2: "Where there is smoke, there is fire"

Target 3: "Get the most bang for the buck"





Identifying Targets for Antimicrobial Stewardship: "Common Things are Common"

- 2011: 262.5 million courses of antibiotics prescribed
 - 842 prescriptions written per 1000 persons
 - 61.5% of antibiotic expenditures in the United States
- Prescribing rate highest for children aged 0—2 years:
 1,287 prescriptions per 1,000 population
- Penicillins and macrolides most commonly prescribed
 - Azithromycin single most commonly prescribed antibiotic
 - Quinolones highest antibiotic expenditure

Hicks LA et al. Clin Infect Dis. 2015; 60: 1308.

Suda KJ et al. J Antimicrob Chemother. 2013; 68: 715-8.





Identifying Targets for Stewardship: "Common Things are Common"

Diagnosis	Number of Prescriptions per 1,000 Population [95% CI]	Percentage of Visits with Antibiotics Prescribed, All Ages
Sinusitis	56 [48-64]	72.2%
Otitis media	47 [41-54]	79.5%
Pharyngitis	43 [38-49]	62.2%

CI = confidence interval





Identifying Targets for Stewardship: "Common Things are Common"

Diagnosis	Number of Prescriptions per 1,000 Population [95% CI]	Number of <u>Appropriate</u> Prescriptions	Percentage of Appropriate Prescriptions
Acute Respiratory Conditions	221 [198-245]	111	50.2%
All Conditions	506 [458-554]	353	69.8%

CI = confidence interval





Identifying Targets for Stewardship: "Where There is Smoke, There is Fire"

	Pharyngitis	
	Percentage Positive for Group A Streptococcus	Percentage of Patients Receiving Antibiotics
Children	37	56.2
Adults	18	72.4





Identifying Targets for Antimicrobial Stewardship: "Where There is Smoke, There is Fire"

- Treatment guidelines recommend penicillin/amoxicillin as first-line therapy for most sinusitis, otitis media, and Streptococcal pharyngitis
- Yet azithromycin is the most frequently prescribed antibiotic....

 ...and now we have erythromycin-resistant Group A Streptococcus





Identifying Targets for Antimicrobial Stewardship: "Get the Most Bang for the Buck"

- Identify targets where prescribing is inappropriate
 - Are antibiotics needed?
 - Drug selection, dose, and duration

 Identify targets with either high level resistance or with low level but emerging resistance





Identifying Targets for Antimicrobial Stewardship: "Get the Most Bang for the Buck"

- Upper respiratory tract infections
 - Are antibiotics indicated?
 - Are first-line agents being utilized?

- Urinary tract infections
 - Are antibiotics indicated?
 - Are first line agents being utilized?
 - Is the duration of therapy appropriate?





Identifying Targets for Antimicrobial Stewardship: "Get the Most Bang for the Buck"

- Identify antimicrobial agents to target → identify prescribing patterns and focus on those
 - Fluoroquinolones
 - 3rd-generation cephalosporins

- Combine with local resistance information to target therapy
 - − e.g., Streptococcus pneumoniae → azithromycin





Identifying Targets for Stewardship: "Get the Most Bang for the Buck"

Is it Really a Penicillin Allergy?

Evaluation and Diagnosis of Penicillin Allergy for Healthcare Professionals

Did You Know? 5 Facts About Penicillin Allergy (Type 1, Immunoglobulin E (IgE)-mediated)

- 1. Approximately 10% of all U.S. patients report having an allergic reaction to a penicillin class antibiotic in their past.
- 2. However, many patients who report penicillin allergies do not have true IgE-mediated reactions. When evaluated, fewer than 1% of the population are truly allergic to penicillins.¹
- 3. Approximately 80% of patients with IgE-mediated penicillin allergy lose their sensitivity after 10 years.
- 4. Broad-spectrum antibiotics are often used as an alternative to penicillins. The use of broad-spectrum antibiotics in patients labeled "penicillin-allergic" is associated with higher healthcare costs, increased risk for antibiotic resistance, and suboptimal antibiotic therapy.¹
- 5. Correctly identifying those who are not actually penicillin-allergic can decrease unnecessary use of broad-spectrum antibiotics.1

10% of the population reports a penicillin allergy but <1% of the whole population is truly allergic.





Before prescribing broad-spectrum antibiotics to a patient thought to be penicillin-allergic, evaluate the patient for true penicillin allergy (IgE-mediated) by conducting a history and physical, and, when appropriate, a skin test and challenge dose.





Question 4: Based on surveillance data, which of the following would most benefit from targeted antimicrobial stewardship efforts?

- Epididymitis
- Meningitis
- Otitis externa
- Pharyngitis





Question 5: Based on surveillance data, which of the following would most benefit from targeted antimicrobial stewardship efforts?

- Amoxicillin
- Azithromycin
- Cephalexin
- Nitrofurantoin

Innovative Strategies for Antimicrobial Stewardship in Ambulatory Care









Question 6: Which of the following should be performed prior to developing a guideline for the treatment of skin and soft tissue infections?

- Construct an antibiogram
- Conduct a provider preference survey
- Review the hospital treatment protocol
- Gather prescription benefit plan formularies

Question 6



1

Install the app from pollev.com/app

2

Make sure you are in Slide Show mode

Still not working? Get help at <u>pollev.com/app/help</u>

or

Open poll in your web browser





The Joint Commission Proposed Rule on Antimicrobial Stewardship

- Antimicrobial stewardship program uses protocols such as:
 - Guidelines for antimicrobial use in adults and pediatric patients
 - Assessment of Appropriateness of Antibiotics for Community-Acquired Pneumonia
 - Treatment Guidelines for Common Infections
 - "Wait-and-See" Antibiotic Protocol





Antimicrobial Stewardship Strategies

- Prospective audit with intervention and feedback
- Formulary restriction and preauthorization
- Education
- Guidelines and clinical pathways
- Antimicrobial order forms
- Streamlining or de-escalation of therapy
- Dose optimization
- Parenteral-to-oral conversion
- Computer surveillance and decision support





Audit and Feedback

 Generally performed one-on-one on a patientspecific basis

• Can be performed as a summative review per disease state (e.g., urinary tract infection)

 Need to balance discussing when suboptimal choices are made to impact care and being the "police"





Audit and Feedback

Candy bars work (much to my surprise)!

From the	To:GREAT JOB!
Pharmacy Team	For:





Education

Ultimately, education should include both providers <u>and</u> patients

• Education *alone* is "only marginally effective" and does not result in sustained impact

Education may be provided in any format possible

Dellit TH et al. *Clin Infect Dis.* 2007; 44:159–77. Barlam TF et al. *Clin Infect Dis.* 2016; 62: e51-77.





Viruses or Bacteria What's got you sick? Antibiotics only treat bacterial infections. Viral illnesses cannot be treated with antibiotics. When an antibiotic is not prescribed, ask your healthcare professional for tips on how to relieve symptoms and feel better.

Usual Cause		Antibiotic
Viruses	Bacteria	Needed
1		NO
1		NO
	1	Yes
1		NO
	1	Yes
1		NO
1		NO
	1	Yes



R Nai	te:/ GET SMART Know When Antibiotics Work
Diagnosis: O Cold O Cough O Flu	O Middle ear fluid (Otitis Media with Effusion, OME) O Viral sore throat O Other:
infections. If given	gnosed with an illness caused by a virus. Antibiotics do not cure viral a when not needed, antibiotics can be harmful. The treatments prescribed u feel better while your body's own defenses are fighting the virus.
	ater and juice. st vaporizer or saline nasal spray to relieve congestion. ts, use ice chips or sore throat spray; lozenges for older children and adults cines: ::
Use medicines acco	ording to the package instructions or as directed by your healthcare
	medication when the symptoms get better.
and the second	
Follow up: O If not improve please call or re	ed in days, if new symptoms occur, or if you have other concerns, return to the office for a recheck.
Follow up: O If not improve please call or re	





Treatment Guidelines

Treatment guidelines available at:

http://www.idsociety.org/IDSA_Practice_Guidelines/

 Guidelines should be used in combination with local susceptibility and resistance patterns

 NB: guidelines may lag behind practice and are in need of an update...





Treatment Guidelines

 Guidelines should include recommendations for diagnosis and testing, when applicable

 Education should accompany guideline implementation to ensure provider awareness and "buy in"

Development should be a multidisciplinary effort



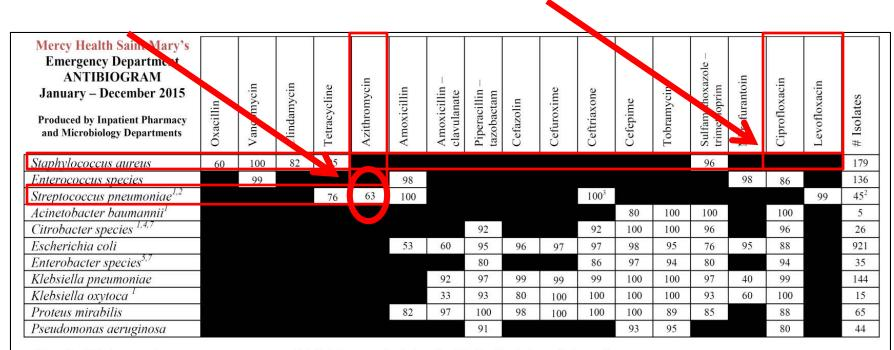


Diagnosis	Suspected Pathogens	Empiric Therapy	Duration of Therapy
Skin and soft tissue infections, Cellulitis, non-purulent, without abscess	Streptococci, Staphylococci	First line:: • Cephalexin 500 mg PO q 6 h Second-line, severe beta-lactam allergy • Clindamycin 300 mg PO q 8 h	5 – 7 days
Skin and soft tissue infections, Cellulitis, purulent OR with abscess NOTE: Well drained abscesses do not need antibiotic treatment	Staphylococci, Staphylococci MRSA coverage suggested empirically with presence of abscess	First line: Trimethoprim/ sulfamethoxazole 2 DS tabs PO q 12 h Ilternative: Doxycycline 100 mg PO q 12 h Clindamycin 450 mg PO q 8 h	5 – 7 days
Skin and soft tissue infections, Community-acquired Diabetic foot infection Vascular insufficiency Presumed polymicrobial infection	Staphylococcus aureus, Streptococci, GNB, anaerobes	First line, no hx of MRSA: • Amoxicillin/clavulanate 875/125 mg PO q 12 h Hx of MRSA: • Doxycycline 100 mg PO q 12h PLUS amoxicillin/clavulanate 875/125 mg PO q 12 h • Trimethoprim/sulfamethoxazole 2 DS tabs PO q 12 h PLUS amoxicillin/clavulanate 875/125 mg PO q 12 h • Ciprofloxacin 500 mg PO q 12 h PLUS metronidazole 500 mg PO q 8 h PLUS doxycycline 100 mg PO q 12 h	7 - 14 days
Skin and soft tissue infections, Cat/dog/human bite	Pasteurella, Staphylococci, Streptococci, anaerobes	First line: • Amoxicillin/clavulanate 875/125 mg PO q 12 h Alternative, Beta-lactam allergy: • Doxycycline 100 mg PO q 12 h • Trimethoprim/sulfamethoxazole 2 DS tabs PO q 12 h PLUS metronidazole 500 mg PO q 8 h • Moxifloxacin 400 mg PO daily	Prophylaxis: 3-5 days Treatment: 5 –7days





The Antibiogram



- 1) Less than 30 isolates tested
- 3) 76% sensitive for meningitis
- 5) E. aerogenes and E. cloacea

- 2) Only 2 S. pneumoniae isolates from ER (inpatient isolates added to total)
- 4) C. freundii and C. koseri
- 6) Levofloxacin 750 mg or Moxifloxacin 400 mg
- 7) This organism is known to harbor inducible AmpC beta lactamases and may develop resistance during prolonged therapy with third generation cephalosporins





Collaborative Practice Agreement

 Culture-guided therapy adjustments are made when culture results are available

- Infectious diseases to consider:
 - Skin and soft tissue
 - Urinary tract infection
 - Group A Streptococcus pharyngitis
 - Infectious diarrhea
 - Sexually transmitted diseases





Positive group A strep throat cultures

Documentation of patient emergency department encounter will be reviewed by the ED Pharmacist for symptoms of group A strep pharyngitis.

Patient will be contacted by to confirm resolution of symptoms if no treatment for group A strep pharyngitis was issued during UC visit and symptoms of pharyngitis were documented.

If during follow-up evaluation, the patient has continued symptoms of a group A strep pharyngitis, the patient will be issued antibiotic treatment for group A strep pharyngitis.

First-line Treatment

Penicillin VK 500 mg two times daily x 10 days

Second-line Treatment

Amoxicillin 875 mg two times daily x 10 days

(for penicillin allergic, cephalosporin tolerant)

Cephalexin 500 mg two times daily x 10 days

Alternative Treatment

Clindamycin 300 mg three times daily x 10 days





Collaborative Practice: Pharyngitis

	Pharmacist (n = 62)	RN/Physician (n = 28)	p-value
Treatment appropriate, n (%)	60 (96.8)	11 (39.3)	<0.001
Received antibiotic, symptoms not assessed, n(%)	1 (1.6)	19 (67.9)	<0.001
Revisit within 72 hours of initial visit, n (%)	2 (3.2)	4 (14.3)	0.073





"Wait-and-See" Method of Prescribing

 An antibiotic prescription is given but patient is instructed to wait 48—72 hours before filling

 Recommended for acute otitis media in children

 Reduces number of prescriptions filled with no change in patient/parent satisfaction





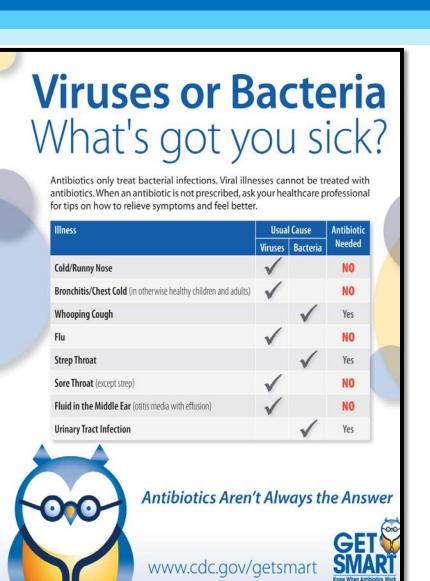
"Wait-and-See" Method of Prescribing

 Could potentially be extrapolated to other infectious diseases most frequently caused by viruses

 Urinary symptoms with no sign of infection OR with positive sexually transmitted disease test results?







U.S. Department of Health and Human Services Centers for Disease Control and Prevention

R_r	Name:
IX	Date://
Diagnosis	:
O Cold	Middle ear fluid (Otitis Media with Effusion, OME)
O Cough	O Viral sore throat
O Flu	O Other:
infections. If	en diagnosed with an illness caused by a virus. Antibiotics do not cure viral f given when not needed, antibiotics can be harmful. The treatments prescribe elp you feel better while your body's own defenses are fighting the virus.
General in	nstructions:
	extra water and juice.
O Use a co	ol mist vaporizer or saline nasal spray to relieve congestion.
	throats, use ice chips or sore throat spray; lozenges for older children and adu
Specific n	nedicines:
O Fever or	
O Ear pain	
ŏ	
	es according to the package instructi <mark>ons or</mark> as directed by your healthcare op the medication when the symptoms get better.
Follow up:	
	nproved in days, if new symptoms occur, or if you have other concerns, all or return to the office for a recheck.
please ca	an of return to the office for a recheck.
O Other:	an of feturi to the office for a fetneck.
-	
-	





Future Trends

Rapid viral testing

Rapid diagnostic testing

 Outpatient intravenous antibiotics – who will manage this?



Question 6: Which of the following should be performed prior to developing a guideline for the treatment of skin and soft tissue infections?

- Construct an antibiogram
- Conduct a provider preference survey
- Review the hospital treatment protocol
- Gather prescription benefit plan formularies





Key Takeaways

- Key Takeaway #1 Emerging resistance and regulatory standards will require an increased focus and effort on antimicrobial stewardship in the ambulatory care setting
- Key Takeaway #2 Antimicrobial stewardship offers a unique opportunity for expansion of pharmacist services and research
- Key Takeaway #3 To get started, please refer to:
 Drekonja DM, Filice GA, Greer N, et al. Antimicrobial stewardship in outpatient settings: a systematic review.

 Infect Control Hosp Epidemiol 2015; 36: 142-152.





Questions?





- Kassakian SZ, Mermel LA. Changing epidemiology of infections due to extended spectrum beta-lactamase producing bacteria.
 Antimicrob Resist Infect Control 2014; 3: 9.
- Daum RS. Skin and soft-tissue infections caused by methicillinresistant Staphylococcus aureus. N Engl J Med 2007; 357: 380-90.
- Martin JM, Green M, Barbadora KA, Wald ER. Erythromycinresistant group A streptococci in schoolchildren in Pittsburgh. N Engl J Med 2002; 346: 1200-6.
- Silva-Costa C, Friães A, Ramirez M, Melo-Cristino J. Macrolideresistant Streptococcus pyogenes: prevalence and treatment strategies. Expert Rev Anti Infect Ther 2015; 13: 615-28.





- Centers for Disease Control and Prevention Antibiotic/ Antimicrobial Resistance Webpage. Biggest Threats.
 - http://www.cdc.gov/drugresistance/biggest_threats.html. Accessed July 9, 2016.
- Pitout JD, Nordmann P, Laupland KB, Poirel L. Emergence of Enterobacteriaceae producing extended-spectrum beta-lactamases (ESBLs) in the community. *J Antimicrob Chemother* 2005; 56: 52-9.





- The White House. National action plan for combating antibiotic-resistant bacteria. March 2015. https://www.whitehouse.gov/sites/default/files/docs/national_action_plan_for_combating_antibotic-resistant_bacteria.pdf. Accessed July 9, 2016.
- The Joint Commission. Proposed standards for antimicrobial stewardship in AHC, CAH, HAP, NCC, and OBS. https://jointcommission.az1. qualtrics.com/CP/File.php?F=F_5tDHGzIVDMHenDn. Accessed July 9, 2016.
- Centers for Disease Control and Prevention. Core elements of hospital antibiotic stewardship programs. http://www.cdc.gov/getsmart/healthcare/pdfs/coreelements.pdf. Accessed July 9, 2016.





- Dellit TH, Owens RC, McGowan JE, et al. Infectious Diseases Society of America and the Society for Healthcare Epidemiology of American guidelines for developing an institutional program to enhance antimicrobial stewardship. Clin Infect Dis 2007; 44: 159-77.
- Barlam TF, Cosgrove SE, Abbo LM, et al. Implementing an antibiotic stewardship program: guidelines by the Infectious Diseases Society of America and the Society for Healthcare Epidemiology of America. Clin Infect Dis 2016; 62(10): e51-77.
- Suda KJ, Hicks LA, Roberts RM, Hunkler RJ, Danziger LH. A national evaluation of antibiotic expenditures by healthcare setting in the United States, 2009. J Antimicrob Chemother 2013; 68: 715-8.
- Hicks LA, Bartoces MG, Roberts RM, et al. US outpatient antibiotic prescribing variation according to geography, patient population, and provider specialty in 2011. Clin Infect Dis 2015; 60: 1308-16.





- Fleming-Dutra KE, Hersh AL, Shapiro DJ, et al. Prevalence of inappropriate antibiotic prescriptions among US ambulatory care visits, 2010-2011. JAMA 2016; 315: 1864-1873.
- Shulman ST, Bisno AL, Clegg HW, et al. Clinical practice guidelines for the diagnosis and management of group A Streptococcal pharyngitis:2012 updated by the Infectious Diseases Society of America. Clin Infect Dis 2012; 55: 1279-82.
- Chow AW, Benninger MS, Brook I, et al. IDSA clinical practice guidelines for acute bacterial rhinosinusitis in children and adults. Clin Infect Dis 2012; 54: e72-112.
- Lieberthal AS, Carroll AE, Chonmaitree T, et al. The diagnosis and management of acute otitis media. *Pediatrics* 2013; 131: e964-99.





- The White House National Action Plan for Combating Antibiotic-Resistant Bacteria:
 - https://www.whitehouse.gov/sites/default/files/docs/national_a ction_plan_for_combating_antibotic-resistant_bacteria.pdf
- The Joint Commission Proposed Standard on Antimicrobial Stewardship:
 - https://jointcommission.az1.qualtrics.com/CP/File.php?F=F_5tDH GzIVDMHenDn
- Centers for Medicare & Medicaid Services Proposed Rule on Infection Control and Antibiotic Stewardship Programs: https://www.federalregister.gov/articles/2016/06/16/2016-13925/medicare-and-medicaid-programs-hospital-and-critical-access-hospital-cah-changes-to-promote#h-22.





Infectious Diseases Society of America (IDSA)
 Practice Guidelines:

http://www.idsociety.org/IDSA_Practice_Guidelines/

Centers for Disease Control and Prevention (CDC)
 Antimicrobial Stewardship Resources:

http://www.cdc.gov/getsmart/healthcare/

CDC Get Smart for Healthcare:

http://www.cdc.gov/getsmart/healthcare/index.html





 ASHP Statement on the Pharmacist's Role in Antimicrobial Stewardship and Infection Prevention and Control:

https://www.ashp.org/DocLibrary/BestPractices/ /SpecificStAntimicrob.aspx

 ASHP Resource Center: <u>http://www.ashp.org/menu/PracticePolicy/ResourceCenters/Inpatient-Care-Practitioners/Antimicrobial-Stewardship</u>





- American Hospital Association's Antimicrobial Stewardship User Guide: http://www.ahaphysicianforum.org/resources/appropriate-use/antimicrobial/
- Drekonja D, Filice G, Greer N, et al. Antimicrobial stewardship programs in outpatient settings: a systematic review. VA-ESP Project #09-009: 2014. Available at:

http://www.hsrd.research.va.gov/publications/esp/antimicrobial-outpatient-EXEC.pdf





- Drekonja DM, Filice GA, Greer N, et al.
 Antimicrobial stewardship in outpatient settings: a systematic review. *Infect Control Hosp Epidemiol* 2015; 36: 142-152.
- Hicks LA, Bartoces MG, Roberts RM, et al. US outpatient antibiotic prescribing variation according to geography, patient population, and provider specialty in 2011. Clin Infect Dis 2015; 60: 1308-16.





• Shapiro DJ, Hicks LA, Pavia AT, Hersh AL. Antibiotic prescribing for adults in ambulatory care, 2007-2009. *J Antimicrob Chemother* 2014; 69: 234-40.

 Fleming-Dutra KE, Hersh AL, Shapiro DL, et al. Prevalence of inappropriate antibiotic prescriptions among US ambulatory care visits, 2010-2011. JAMA 2016; 315: 1864-73.