



#### Results of the Emergency Pharmacist Outcomes Study

Rollin J (Terry) Fairbanks, MD, MS, FACEP Assistant Professor of Emergency Medicine University of Rochester School of Medicine Rochester, New York

ASHP Mid-Year Meeting, Las Vegas, NV; December 5, 2007



# Acknowledgments

- AHRQ—Partnerships in Patient Safety (1U18HS015818)
- Co-PI: Manish N. Shah, MD, MPH
- Co-Investigators: C. Davis, E Rueckmann
- Project Coordinators: Karen Kolstee, Theresa Guarrera
- Advisory Board
  - Daniel J. Cobaugh, PharmD, FAACT, DABAT
  - Robert Wears, MD, MS, FACEP
- Departmental Support
  - Pharmacy: Curtis Haas, Lisa Saubermann, David Webster
  - Emergency Medicine: Sandra Schneider, Gregory Conners
- Emergency Pharmacists (EPh)
  - Daniel Hays, PharmD, Lead Emergency Pharmacist
  - Sarah Kelly-Pisciotti PharmD, Jillian Szczesiul PharmD (Resident)



- 1. Briefly review pre-existing evidence supporting an emergency pharmacist role.
- 2. Report findings from the Emergency Pharmacist Research Studies.



#### **Previous literature**

- Inpatient Pharmacists reduce adverse drug event rates
  - 99% of Pharm recommendations accepted by physicians in ICU
  - 66% decrease in Preventable ADEs in ICU

Folli HL, Poole RL, Benitz WE, Russo JC. Pediatrics 1987; 79(5) Gattis WH, Whellan DJ. Arch Internal Med, 1999. 159(16): p. 1939-1945. Kane SL, Weber RJ, Dasta JF. Int Care Med 2003;29(5):691-8 Leape LL, Cullen DJ, Clapp MD, et al. JAMA 1999;282(3):267-70



# Background

- University of Rochester
   Emergency Department
  - EPh Program Since 2000
  - Accredited EPh residency
  - Anecdotally we found
    - Medication adverse events reduced
    - Staff consult the EPh often
    - Staff seem to value EPh input







- Clinical consultation- primary role
  - Nurses, physicians
  - Physical presence
  - Portable phones
- Critical patients, Traumas, Resuscitations
- Order screening- as able, high yield
- Education- patients, nurses, physicians
  - Very well received among providers
- Key Difference:

The MDs & RNs come to the Pharmacist



- Add second EPh position (2005)
- Optimize role for patient safety (2005)
- Study outcomes: P/ADE/Qual (2005-7)
- Study staff perceptions (2006)
- Study EM residency program use (2007)
- Study barriers to implementation (2007)
- Develop tools for other hospitals (2005-7)



- Objective
  - Optimize Role for patient safety
- Methods
  - Qualitative: interviews (purposive sampling)
    - Emergency physicians, residents, nurses, inpatient providers, pharmacists, patients
    - How can we maximize the patient safety role...
    - Field notes transcribed, coded, sorted
    - Analysis for emerging themes
  - Redundancy → 43 Interviews



# **Optimized Role: Results**

- High visibility / easy access
  - On duty/off duty signs
  - Portable phone
  - Frequent walk-rounds
- Patient centered roles only
  - Minimal dispensing, no stocking
- Focus on ED patients
  - Admitted boarders → inpatient pharmacy



### **Optimized Role: Results**

- Maintain surveillance of provider orders
  - mandatory review of pediatric orders

• ex) patients <1 year or <10kg</pre>

- Respond to critically ill (traumas, codes)
- Focus coverage on peak volume periods
- Minimize administrative responsibility
  - Committees, etc



# Survey Study: Roles in other programs

EM (MD) Residency Programs:

- 74% of 135 programs responded
- 30% had some pharmacy service available in ED

Of these, average 8 hours/day

6% had 24/7 coverage

Compare to 14% previous dataThomasset 2005

Szczesiul JM, Hildebrand JM, Clark L, Hays DP, Kolstee KE, Shah MN, Fairbanks RJ Use of Clinical Pharmacists in Academic EDs is Limited (abstract). <u>Academic Emergency Medicine</u>, May 2007; 14(5).



#### Of those with ED pharmacy services:

- 49% provide drug or toxicology information
- 33% screen for drug interactions
- 30% advise on cost effectiveness
- 29% dispense medications
- 19% perform patient counseling
- Of programs performing med rec (51%):
   Only 12% use pharmacist



# ED Staff Value the Clinical Pharmacist

- Survey: Referral Center ED (93k)
- 92 Staff Randomly selected
  - 82% response rate (33 MD, 42 RN)
  - Mean 7 years experience in ED
  - 41% worked at least part in peds
- 93% consulted EPh in recent shift
  40% "at least once per shift"



# ED Staff Value the Clinical Pharmacist

Do we need a dedicated, physically present emergency pharmacist??

- "being available for a consult" was #1 choice for "most important part of role"
  - "I make more use of a pharmacist when they are located in the ED as opposed to when I have to call the pharmacy"

100% of physicians "agree"

88% of nurses "agree" (only 2% disagree)

#### EMERGENCY MEDICINE EMERGENCY MEDICINE Est. 1994

# ED Staff Value the Clinical Pharmacist

- 96%- EPh is integral part of the team
- 73%- Value EPh order screening
- 85%- EPh should check all high risk meds
- 99%- EPh improves quality of care
  - 100% of Physicians "agree"
  - I nurse answered "neutral" (no negatives)

Fairbanks RJ, Hildebrand JM, Kolstee KE, Schneider SM, Shah MN. Medical and nursing staff value and utilize clinical pharmacists in the Emergency Department. Emergency Medicine Journal, Oct 2007; 24:716-719.



#### Methods

- Summer 2007
- Medical students shadowed EPh's
- Standard time-motion methods
  - Start and end time for each task
  - Nature of task
  - Details of communication (who, what)



#### Results

- Rounding pattern noted
- EPh highly utilized (sought after)
- Communication: 45% tasks, 22% Time
  - Joint Commission Patient Safety Goal #2: Improve the effectiveness of communication among caregivers



#### Time-Motion Study: What does the EPh Do?

Activity (total n=1302)	# of Events	% of total # events	% within subgroup	% of total time	Total min
General Tasks					
Order Screening	19	1%	3%	1%	23
Screening Medication Arrivals	22	2%	3%	1%	22
Chart review	24	2%	3%	1%	50
Researching Information	32	2%	5%	3%	89
Trauma/Code	48	4%	7%	20%	726
Email	70	5%	10%	5%	180
Preparing drug/med	77	6%	11%	4%	127
Medication Management	83	6%	12%	5%	183
Other	94	7%	13%	8%	295
Rounding	145	11%	21%	21%	757



### Time-Motion Study: Who does the EPh talk to?

Activity (total n=1302)	# of Events	% of total # events	% within group	% of total time	Total min
Communication Tasks					
Speaking with patient	3	0%	1%	0%	2
Speaking with Pharmacist	41	3%	7%	3%	102
Other	81	6%	14%	7%	237
Speaking with nurse	183	14%	31%	3%	112
Speaking with provider (physicians, PA, NP)	280	22%	48%	10%	345



## Time-Motion Study: What questions to EPh?

Activity	# of Events	% within subgroup	Total minutes	% of time
Drug/med compatibility	12	2%	11	1%
Side effects	19	3%	22	3%
Discussion pertaining to research	24	4%	55	7%
Question about mode of administration	26	4%	27	3%
Drug/med availability	56	9%	38	5%
Education/teaching	60	10%	276	33%
Drug/med choice	87	14%	109	13%
Dosage question	91	14%	90	11%
Other	256	41%	208	25%
subtotals	631	100%	837	100%



#### Impact Evaluation Study

- Hypothesis: EPh improves medication safety and quality of care
- Study Design:
  - Prospective enrollment
  - Random selection for chart review
    - 85% of all critically ill
    - 20% of all pediatric (<19yo)</p>
    - 25% of all geriatric (>64yo)
  - 2 groups: EPh absent vs. EPh Present



#### Adverse Drug Event (ADE)

 A preventable or non-preventable injury resulting from medical intervention related to a drug.

Bates, Cullen, Laird et al. JAMA.1995;274(1)

#### Potential ADE (PADE)

- An incident that could have but didn't cause injury due to intervention, chance, or special circumstances
- Problem Drug Order
  - drug order which would have minimal potential for injury if carried out



### Impact Evaluation Study

- Outcome Measures
  - ADE, PADE
  - Quality measures: list developed
    - Specific to Emergency Medicine
    - Literature review & expert consensus
- Methods
  - HMPS methods (thanks to David Bates, Diane Seger)
    - Data abstracted- nurse reviewers
    - Suspicion for ADE/PADE identified by RNs
    - Confirmed and classified by MDs

Brennan, Leape, Laird et al. NEJM. 1991; 324(6).



### Impact Evaluation Study

#### Limitations

- One Emergency Department
- Contamination between 2 groups
  - Staff memory/education
  - Patients who's stay extends between 2 groups
- Underpowered for quality measures
  - Baseline ADE rate too low to detect changes?



#### Impact Evaluation: Results

#### Results

- Total enrollment: 10,224
  - Pediatrics (<19) 5098</p>
    - Peds Critical: 144)
  - Geriatrics (>64): 2873
    - (Geriatric Critical: 819)
  - Critical: 3245
    - (2252 are not pediatric or geriatric)
    - One missing age



### 10 Most Commonly Given Medication Doses (n=21,378)

Medication	count	% of total
Morphine	2386	11.2%
Albuterol	1554	7.3%
Ibuprofen	1454	6.8%
Propofol	806	3.8%
Midazolam	757	3.5%
Acetaminophen	730	3.4%
Tetanus diphtheria vaccine	688	3.2%
Fentanyl	687	3.2%
Hydromorphone	678	3.2%
Nitroglycerin	588	2.8%



# Most common medications with events

ADE Medication	% of ADEs	PADE Medication	% of PADEs
Morphine	16.9%	Hydromorphone	8.1%
Propofol	11.5%	Acetamininophen	7.4%
Midazolam	7.7%	Morphine	5.2%
Hydromorphone	7.7%	Phenytoin	5.2%
Nitroglycerin	7.7%	Promethazine	5.2%
Phenytoin	4.6%	Cefazolin	4.4%
Fentanyl	4.6%	Fentanyl	3.7%
Metroprolol	3.8%	Aspirin	3.7%
Pip/Tazo	3.8%	lbuprofen	3.7%
Lorazepam	3.8%	Hydrocodone/APAP	3.0%
Hydrocodone/APAP	2.3%	Prochlorperazine	3.0%
Ciprofloxicin	2.3%	Labetalol	3.0%



### Overall Event Rates: ALL Patients

		Total	
<u>Overall</u>	<u>Events</u>	<u>Visits</u>	<u>Rate</u>
ADE Events	159	10224	1.56%
ADE - Preventable	97	10224	0.95%
ADE - Non-Preventable	62	10224	0.61%
PADE Events	162	10224	1.58%
PADE - Non-Intercepted	128	10224	1.25%
PADE - Intercepted	34	10224	0.33%
Medication Errors	90	10224	0.88%

#### Compare:

1997 study of 13,000 ED patients, retrospective chart review 1.7% ADE Rate [included outpatient causes] (PADEs were excluded)

Hafner et al, Ann Emerg Med. 2002;39(3):258-267



# Overall Event Rates: Pediatric Patients

		Total	
<u>Pediatric</u>	<u>Events</u>	<u>Visits</u>	Rate
ADE Events	24	5099	0.47%
ADE - Preventable	8	5099	0.16%
ADE - Non-Preventable	16	5099	0.31%
PADE Events	57	5099	1.12%
PADE - Non-Intercepted	44	5099	0.86%
PADE - Intercepted	13	5099	0.25%
Medication Errors	25	5099	0.49%

*Compare:* Of 10,778 medication orders for inpatient pediatrics: 0.24% ADEs 1.1% PADEs *Kaushal et al, JAMA. 2001; 285(16):2114-2120* 



# Overall Event Rates: Critical Care ED Patients

		Total	
<u>Critical</u>	<u>Events</u>	<u>Visits</u>	<u>Rate</u>
ADE Events	112	3245	3.45%
ADE - Preventable	78	3245	2.40%
ADE - Non-Preventable	34	3245	1.05%
PADE Events	65	3245	2.00%
PADE - Non-Intercepted	47	3245	1.45%
PADE - Intercepted	18	3245	0.55%
Medication Errors	50	3245	1.54%

#### Compare:

ICU Inpatients <u>PADE</u> Rate (per patient day) 1.04% before pharmacist 0.35% after pharmacist *Leape et al, JAMA. 1999;282(3):267-270* 



# Overall Event Rates: Geriatric Patients

		Total	
<u>Geriatric</u>	<u>Events</u>	<u>Visits</u>	Rate
ADE Events	75	2873	2.61%
ADE - Preventable	50	2873	1.74%
ADE - Non-Preventable	25	2873	0.87%
PADE Events	57	2873	1.98%
PADE - Non-Intercepted	49	2873	1.71%
PADE - Intercepted	8	2873	0.28%
Medication Errors	37	2873	1.29%

*Compare:* HMPS (Leape 1991): Drug related adverse event rates Rate per 100 discharges, by age, for entire hospital

Of 71 Adverse Events (not just ADEs) 70.4% were deemed "due to negligence."

Age	0-15	16-44	45-64	>65
ADE Rate	0.24%	0.39%	1.12%	1.15%



#### Impact Evaluation: Results

# Characteristics of Groups: EPh vs no EPh

*EPh = Pharmacist Present No EPh = Not Present* 



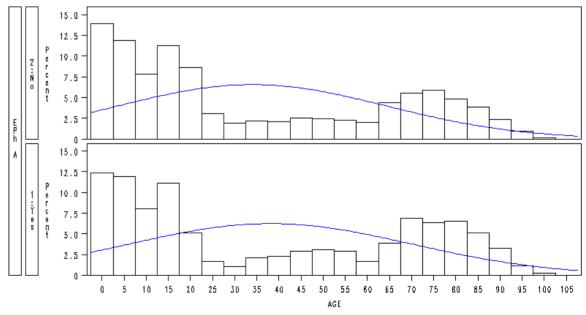
# Age is slightly different

#### Mean age (95%CI)

No EPh: 34 (33-35)

EPh: 38 (37-39)

ED Pharmacist as Safety Measure - Analysis by Visit (10/15/07)

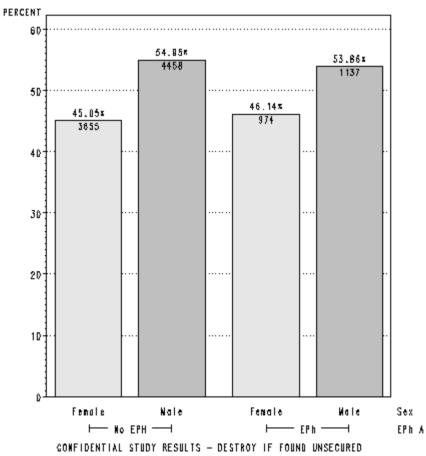


CONFIDENTIAL STUDY RESULTS - DESTROY IF FOUND UNSECURED



#### Sex is the same

ED Pharmacist as Safety Measure - Analysis by Visit (10/24/07)

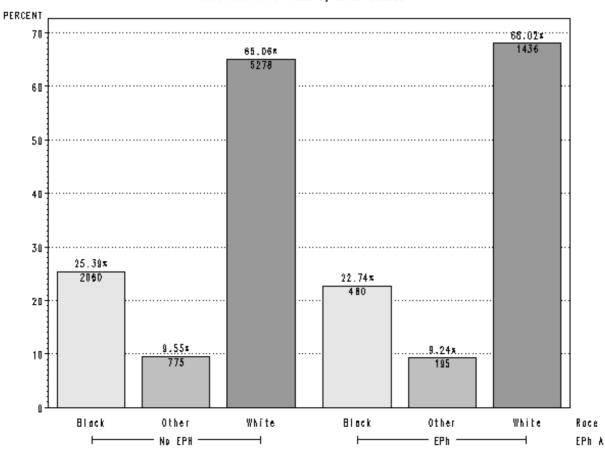


Distribution of Gen by EPH\_A Status



#### Race is Similar

ED Pharmacist as Safety Measure - Analysis by Visit (10/24/07)



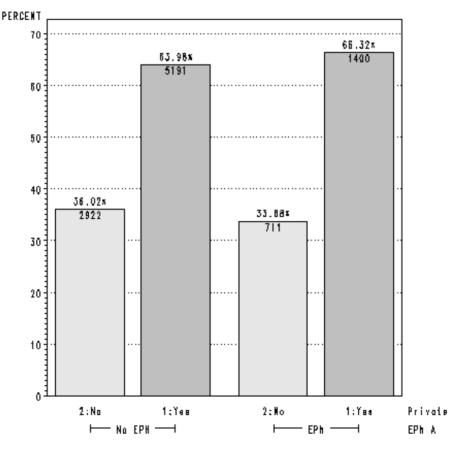
CONFIDENTIAL STUDY RESULTS - DESTROY IF FOUND UNSECURED

Distribution of Race by EPH\_A Status



#### **Insurance Status is Similar**

ED Pharmacist as Safety Measure - Analysis by Visit (10/24/07)



Distribution of Ins\_Insured by EPH\_A Status

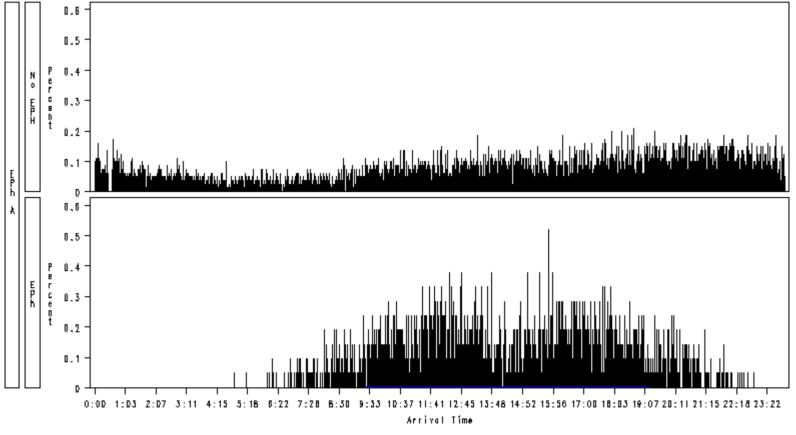
CONFIDENTIAL STUDY RESULTS - DESTROY IF FOUND UNSECURED



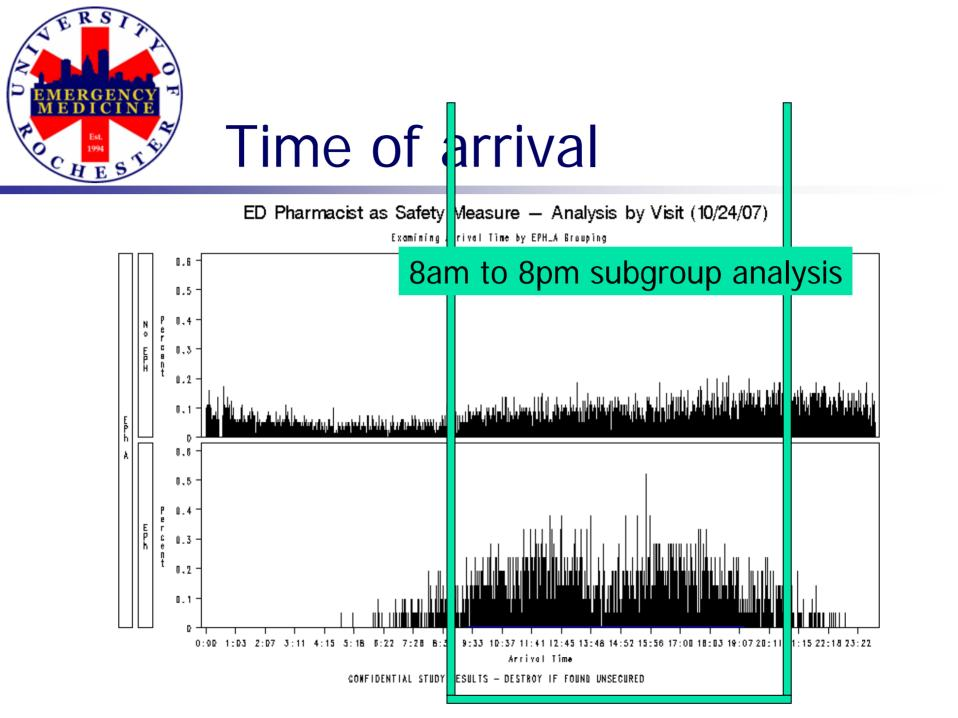
#### Difference between groups: Time of arrival

ED Pharmacist as Safety Measure - Analysis by Visit (10/24/07)

Examining Arrival Time by EPH\_A Grouping



CONFIDENTIAL STUDY RESULTS - DESTROY IF FOUND UNSECURED





#### Secondary Outcome Measures

## **Quality Measures**

Note- general issue with quality measures:

Study was powered for ADE/PADE measures and most quality measure analyses are underpowered.

\*\*\*Can be used to stimulate further focused study\*\*\*



## Acute MI– EPh Saves Time

- Time to Cath Lab: EPh saves 12 minutes
  - Measured from time of first EKG
    - To avoid confound from delayed EKG
  - 152 patients, 11 Excluded
    - 2 straight to CABG
    - 6 1<sup>st</sup> EKG after Cath lab (EMS?)
    - 3 more than 4 hours (2 no EPh, 1 EPh)

EPh	Count	Range	Mean	P value
No EPh	94 (67%)	2-182	57	(t-test)
EPh Present	47 (33%)	5-115	45	<0.00001



## PCN allergy violations

IF PCN allergy listed AND patient gets:

- Amox, Amox/Clav, cefazolin, Pip/Tazo, PCN
- Trend towards improvement, CIs overlap

Note: Two patients experienced ADEs when EPh not present. None when EPh was present

EPh	ADEs	Allergy Violations	Index ABX Orders	% Violations	95% CI
no EPh	2	32	681	4.70%	3.24-6.57
EPh Present	0	4	179	2.23%	0.61-5.62



- All cases where arrival to OR < 1 hour were included</p>
  - assumed >1 hour to OR not emergency case
  - Trend towards improvement

excluding cases >1 hour to OR (minutes)							
<u>EPh</u>	<u>n mean SD p</u>						
No EPh	5	34	16				
EPh	46	21	9	0.156			

all cases that went directly to the OR (min)							
<u>EPh</u>	<u>EPh n mean SD p</u>						
No EPh	188	258	279				
EPh	46	224	197	0.340			



## Pneumonia- abx given?

- ED Diagnosis of PNA: 195 cases
- 1) More pts get at least one abx w/EPh
  - Not Statistically Significant
  - Moxi, azith, ceftriaxone, pip/tazo

			%	
Received	total pna		received	p value
any abx	cases	EPH_A	abx	(chi sq)
104	151	no EPh	68.9%	
32	44	EPh	72.7%	0.62



2) Trend: More pts get abx w/EPh
Non significant (p=0.752)

EPH_A	1st ABX	n	% ok
No EPh	No (>4hrs)	68	
(n=151)	Yes (good)	83	55.0%
EPh	No (>4hrs)	21	
(n=44)	Yes (good)	23	52.3%



## Pain Management in Fractures

Was there a difference in the time interval from arrival in the ED to delivery of the first opioid?

Trend towards faster with EPh, Non-significant

Time to first dose of Opioid in Fracture patients						
	# of cases mean interval (min) p (t-test)					
with EPh	46	70				
no EPh	220	78	0.554			



In Cardiac Arrest cases:

- C/C = CA -or ED\_Diag = CA
- Did they always receive epi within a 6m frequency as is c/w ACLS?
- Non-significant difference

EPH_A	Arrests	Epi Right	Epi >6m	freq right	p (chi sq)
No EPh	123	108	15	87.8%	
EPh	29	26	3	89.7%	0.781



### Pharmacist Present –vs-Pharmacist Not Present

Overall	EPh (	EPh (2111)		No EPh (8113)	
Overall	<b>Events</b>	<u>Rate</u>	<u>Events</u>	Rate	<u>t-test</u>
ADE Events	35	1.66%	124	1.53%	0.699
ADE - Preventable	21	0.99%	76	0.94%	0.821
ADE - Non-Preventable	14	0.66%	48	0.59%	0.730
PADE Events	46	2.18%	116	1.43%	0.036
PADE - Non-Intercepted	39	1.85%	89	1.10%	0.021
PADE - Intercepted	7	0.33%	27	0.33%	0.993
Medication Errors	21	0.99%	69	0.85%	0.548

Balanced Coverage (8a-8p)	EPh (1922)		No EPh (4447)		р
Balanced Coverage (ba-op)	<b>Events</b>	Rate	<u>Events</u>	Rate	<u>t-test</u>
ADE Events	30	1.56%	62	1.39%	0.646
ADE - Preventable	18	0.94%	38	0.85%	0.772
ADE - Non-Preventable	12	0.62%	24	0.54%	0.704
PADE Events	43	2.24%	58	1.30%	0.018
PADE - Non-Intercepted	36	1.87%	45	1.01%	0.016
PADE - Intercepted	7	0.36%	13	0.29%	0.652
Medication Errors	16	0.83%	33	0.74%	0.710



### Pharmacist Present –vs-Pharmacist Not Present

Pediatric	EPh	EPh (992)		No EPh (4107)	
i culatile	<u>Events</u>	<u>Rate</u>	<b>Events</b>	<u>Rate</u>	<u>t-test</u>
ADE Events	5	0.50%	19	0.46%	0.864
ADE - Preventable	1	0.10%	7	0.17%	0.561
ADE - Non-Preventable	4	0.40%	12	0.29%	0.611
PADE Events	16	1.61%	41	1.00%	0.159
PADE - Non-Intercepted	12	1.21%	32	0.78%	0.253
PADE - Intercepted	4	0.40%	9	0.22%	0.396
Medication Errors	7	0.71%	18	0.44%	0.349

Geriatric	EPh	EPh (691)		No EPh (2182)	
Genatie	<u>Events</u>	<u>Rate</u>	<u>Events</u>	<u>Rate</u>	<u>t-test</u>
ADE Events	18	2.60%	57	2.61%	0.992
ADE - Preventable	14	2.03%	36	1.65%	0.573
ADE - Non-Preventable	4	0.58%	21	0.96%	0.282
PADE Events	19	2.75%	38	1.74%	0.164
PADE - Non-Intercepted	16	2.32%	33	1.51%	0.230
PADE - Intercepted	3	0.43%	5	0.23%	0.449
Medication Errors	9	1.30%	28	1.28%	0.970



### Pharmacist Present –vs-Pharmacist Not Present

Critical	EPh (660)		No EPh (2585)		р
	<u>Events</u>	<u>Rate</u>	<b>Events</b>	Rate	<u>t-test</u>
ADE Events	29	4.39%	83	3.21%	0.211
ADE - Preventable	17	2.58%	61	2.36%	0.776
ADE - Non-Preventable	12	1.82%	22	0.85%	0.102
PADE Events	17	2.58%	48	1.86%	0.318
PADE - Non-Intercepted	15	2.27%	32	1.24%	0.119
PADE - Intercepted	2	0.30%	16	0.62%	0.241
Medication Errors	15	2.27%	35	1.35%	0.143



# Why is the ADE/PADE effect not measured?

#### Contamination

- Presence of EPh continues to have a significant effect when EPh is not in the ED
- Education:
  - Explain that pip/tazo isn't good with PCN allergy one day, resident remembers the next
  - Tell an attending that PO azithromycin has same efficacy as IV. Attending then teaches to residents, etc
- Proactive medication selection
  - Conners and Hays. Ann Emerg Med. 2007 Oct;50(4):414-8



# Why is the ADE/PADE effect not measured?

#### EPh may increase awareness of ADEs

- Ex) patient on propofol in trauma bay, all staff are with new trauma patient. EPh notes low BP, tells nurse who documents the BP and intervenes (thus picked up by study abstractors).
  - if no EPh, low BP not seen, so not noted in chart.
  - Time motion study supports EPh's presence in TB



- We know EPh improves quality and safety
  - Shown in other areas of hospital
  - Quality measures reflect this in Ed
  - ALL of the staff in an EPh ED agree
  - More EDs are implementing
- Chart Review has limited ability to find ADE/PADE events



### Helping new programs

#### Resources Available: Toolkit

- Convincing others of the need
  - List of References
  - Key manuscripts and abstracts
  - Summary PowerPoint presentations
- Designing a new program
  - Job description
  - Role and responsibilities
  - Key manuscripts and abstracts



- Future Research
  - Further Evaluation of the EPh database
  - Evaluation in smaller, non-academic EDs
  - Head-to-head: central screening vs. EPh
  - The use of telemedicine: Remote EPh?



- The need
- Optimized role
- The evidence
- Increasing participation
- Resources available





#### ---QUESTIONS?---

#### Rollin J. (Terry) Fairbanks, MD, MS, FACEP Assistant Professor Department of Emergency Medicine University of Rochester School of Medicine